TARLAC STATE UNIVERSITY



CITIZEN'S CHARIER

SEPTEMBER 2015

TABLE OF CONTENTS

Vision and Mission	3
Core Values and Service Pledge	4
Feedback and Redress Mechanism	9
List of TSU Frontline Services	10
Feedback Form	141

VISION

Tarlac State University is envisioned to be a premiere University in the Asia-Pacific.

MISSION

Tarlac State University commits to promote and sustain the offering of quality and relevant programs in higher and advanced education ensuring equitable access to education for people empowerment, professional development, and global competitiveness.

Towards this end, TSU shall:

- 1. Provide high quality instruction through qualified, competent and adequately trained faculty members and support staff.
- 2. Be a premiere research institution by enhancing research undertakings in the fields of technology and sciences and strengthening collaboration with local and international institutions.
- 3. Be a champion in community development by strengthening partnership with public and private organizations and individuals.

CORE VALUES

- **E** xcellence and Enhanced Competence
- **Q** uality
- **U** nity
- I ntegrity and Involvement
- **T** rust in God, Transparency and True Commitment
- **Y** earning for Global Competitiveness

SERVICE PLEDGE

Pursuant to its mandated mission, the Tarlac State University as a premier institution in the Province of Tarlac, in particular, and in the region, in general shall:

- Continue the curricular offerings of the graduate school, colleges of engineering, architecture and fine arts, technology, education, computer studies, business and accountancy, arts and social sciences, public administration, human kinetics, law, nursing, science and information technology related courses.
- Offer other courses that the Board of Regents may deem necessary.
- Continue to develop TSU into a regional center of excellence in engineering, technological, business and teacher education, research and extension in order to produce graduates who are globally competitive.
- In an environment valuing freedom, excellence and equity, TSU shall provide and maintain relevant instruction, research, extension and production programs effectively to develop responsible members of the society imbued with critical and creative thinking.

ACADEMIC SERVICES - FACULTY

- 1. To work seriously and conscientiously on assigned teaching assignments, including meeting scheduled classes, clearly informing students on academic matters according to standards established by the University.
- 2. To recognize that students deserve respect as individuals and have rights that must be protected. This encompasses interest in individual, academic and personal problems of students, the giving of mature professional advice, courteous treatment of students, and keeping in confidence personal information about students who may seek the advice of faculty member in his/her role as a counselor.
- 3. To recognize that the faculty member serves as a role model and exercises a great influence in shaping young minds. He/She must set standards for (a) academic and scholarly excellence, (b) personal integrity, and (c) professional ethics.
- 4. To recognize that in his/her influential classroom role, he/she is morally bound not to take advantage of his/her position in discussing subject matter outside the scope of the course and beyond his/her field of professional competence.
- 5. In addition to other duties and obligations under existing laws, a faculty member shall:
 - a. Perform his/her duties to the University by discharging his/her responsibilities in accordance with the philosophy, goals, and objectives of the University;
 - b. Be responsible for the efficient and effective attainment of specified learning objectives pursuant to national development goals within the limits of available resources of the University;
 - c. Render regular reports on performance of each students;
 - d. Assume the responsibility in maintaining and sustaining his/her professionalism at all times; and
 - e. Refrain from making deductions in students that are clearly not manifestations of poor scholarship.

ACADEMIC RELATED SERVICES

- 1. To administer college and post graduate admission test and psychological tests. Conduct orientation seminar to new students. Render students counseling and academic probation follow-up. Provide student development on leadership trainings, advocacy on specific issues, coordination of outreach programs, and campus journalism. Provide career development and placement on career/employment counseling, placement assistance, part-time job services, and job clinics/pre-employment seminar. Continue the special programs on University sponsored scholarships, civic/community/individual sponsored scholarship grants, learning assistance program, and student loan programs. (Office of Student Affairs)
- 2. To provide academic and administrative support to instruction to enable it to attain its educational mandate. Selective admissions to ensure the quality of entering students, selective retention to students, efficient and effective management of student records, and total quality service to students. (Office of the University Registrar)
- 3. To provide the students, faculty and staff more library materials that are relevant to their sources. Stimulate and encourage students to develop lifelong habits of good reading, study and research. Support the specific educational objectives with needed resources, facilities and services to meet the legitimate needs and demands of the students and faculty.

 (Library Services)
- **4.** To provide medical assistance and dental services to the students and employees and conduct seminars/trainings on health. (<u>Medical Services</u>)
- **5.** To coordinate trainings/seminars especially among out-of-school youths, unemployed adults and other disadvantage groups to promote moral and human source development. To coordinate and support inter-institutional extension service of the University community. (**Extension Services**)
- **6.** To continue the development and validation of multimedia software, evaluation of instruction in the different fields; development and validation of instructional materials which include modules, workbooks, video tapes and the like; fabrication, testing, and validation of instructional apparatuses, equipment, and other materials, phytochemical and microbiological screening of plants grown in Philippine soil; waste management; development of low cost construction materials; and development of educational technology center and industrial technology research institute. (**Research Services**)

7. The Office shall serve as an integral mechanism of the University in enhancing the artistic and aesthetic skills and potentials of its students and faculty through a balance cultural and arts program of activities towards the promotion and preservation of our cultural heritage (Office of the Culture and Arts)

ADMINISTRATIVE AND SUPPORT SERVICES

- 1. To provide adequate classrooms/offices, ventilation and lighting, clean and adequate comfort rooms facilities, and instructional supplies and equipment.
- 2. To maintain an effective and efficient system of appraising and recording and achieve an accurate computation of tuition and other fees payable to the University. (Assessment Section)
- 3. To deposit all collections to the authorized depository bank; update posting of every transaction to their respective cash books; maintain disbursements within the limits of cash available per account; submit liquidation report; and safeguard the custody of cash on hand and created accountable form. (Cashiering Office)
- 4. To produce financial information concerning past operations and present condition of the University; provide a basis for guidance for future operations; provide an accounting system in the receipt, disposition and utilization of funds and property; and report the financial positions and results of operations of the University for the information of all persons concerned. (Accounting Office)
- 5. To attain the most economical, efficient, effective and sustainable use of property through adequate accounting utilization, maintenance and disposal practices, manage government property with due recognition in its value, minimizing inventories, fully utilizing what is available government-wide and disposing them for the best returns if no longer needed. (Supply Office)
- 6. To ensure that the highest quality of supplies, materials and equipment are procured with the minimum expense to the government. (**Procurement Office**)
- 7. To facilitate the repair and maintenance of the University facilities, buildings, equipment, vehicles and other utilities such as electrical, sanitary, plumbing, carpentry, masonry, etc; facilitate the construction, fabrication of specific projects of various offices and colleges; and takes charge of the facilities, buildings structures of the University. (**Physical Plant Office**)

- 8. To effect implementation of policies on personnel movement, compensation and welfare benefits; provide human resource development to enhance employees capability; exercise administrative control on personnel discipline; and to provide an effective, efficient and economic management and service to the colleges and offices of the University.(Administrative & HRMD Offices)
- 9. To generate additional revenues for augmentation to various University projects and expenditures. (**Business Center & Auxiliary Services**)
- 10. To provide security services with particular emphasis on the protection of properties and against campus vandalism and destructive acts; maintain peace and order; and extends maximum security to students and employees. (Security Services)
- 11. Public assistance and information office; promote and advertise the Tarlac State University; collate and gather news articles through interviews and meetings for OPA Bulletin; accommodate students, parents and visitors who need assistance; approve information/news from the different colleges, offices, and students organizations of the University, for posting in the bulletin boards; and Approve organizations or establishments the job opportunities for TSU students and graduates for possible employments. (Office of Public Affairs and Information)

FEEDBACK AND REDRESS MECHANISMS

Please let us know how we have served you by doing any of the following:

- Accomplish our Feedback From available in the offices and put in the drop box at the Public Information Office
- Send your feedback through e-mail: miso@tsu.edu.ph
- Talk to our Officer of the Day/Director, Office of Public Information Office

If you are not satisfied with our service, your written/verbal complaints shall immediately be attended to by the officer of the Day/Director of Public Information Office.

THANK YOU for helping us continuously improve our services.

LIST OF FRONTLINE SERVICES

1. Academic Services

College of Architecture and Fine Arts

College of Arts and Social Sciences

College of Business and Accountancy

College of Computer Studies

College of Education and Laboratory High School

College of Engineering

College of Human Kinetics

College of Law

College of Nursing

College of Public Administration

College of Science

College of Technology

Graduate Studies

2. Academic Related Services

Admission Office

Endowment Office

Health Service Unit

- Medical
- Dental

Library Services

Office of Professional Development and Consultancy Service

Office of Student Affairs

Registration Office

Testing Office

3. Administrative and Support Services

Accounting Unit

Auxiliary Service Office

University Hotel

Business Center

Disposal of Recyclable Waste Materials

Cashiering Office

Administrative Services Office

Human Resource Management and Development Office

COLLEGE OF ARCHITECTURE AND FINE ARTS

CLIENT	STEP	SERVICES PROVIDED	PERSON/ OFFICE in-CHARGE	DURATION OF ACTIVITY
A. FOR FRESHMEN STUDENTS	1	Get result of admission test from Testing office (for those who did not yet receive the result).	Testing & Admission Office	5 mins.
	2	Proceed to enrollment area of Colleges for submission of documents and computerized enrollment(Pre-assessment/ registration/ PTC payment)	CAFA Faculty	10 mins.
	3	Pay to the Cashier	Cashier	5 mins
	4	Get Certificate of REGISTRATION (COR) from ORA	Registrar"s Office	5 mins.
	5	Go to the Business Center for the Uniform and I.D.	Business Center 2 Gymnasium	10 mins.
B. OLD STUDENTS FROM 2 ND YEAR TO 4RTH YEAR		Proceed to College enrollment area for Advising	CAFA Faculty	10 mins.
	1	Scholastic delinquent students (Warning, Probation, and Dismissal in the college) should pass through the Guidance and Counseling Unit before being admitted for enrollment.	Guidance Office @ OSA Bldg.	10 mins.

	2	Get the Pre-assessment/ registration/ PTC Payment	CAFA Faculty	5 mins.
	3	Pay to the Cashier	Cashier	5 mins.
	4	Get Certificate of Enrollment (COR) from the ORA	Registrar's Office	5 mins.
C. TRANSFEREES, SHIFTERS, RETURNEES, SECOND COURSERS, PROFESSIONAL EDUCATION SUBJECTS	1	For shifters go to Guidance and Counseling Unit before going to the Admissions Unit for compliance of other requirements and to secure Admission Slip.	Guidance Office @OSA Bldg.	5 mins.
TAKERS		For transferees, returnees, second coursers, and professional education takers, go to Admissions unit for compliance of requirements and to secure Admission Slip.	Testing & Admission Office	5 mins.
	2	Go to respective College for advising, open subjects and available slots.	CAFA Chairpersons, Dean, CAFA Faculty @ CAFA Enrolment Area	10 mins.
	3	Proceed to enrollment area for computerized enrollment (Pre- assessment/registration/PTC Payment).	CAFA Faculty	5 mins.
	4	Pay to the Cashier.	Cashier	5 mins.
	5	Get Certificate of Enrollment (COR) from the ORA	Registrar's office	5 mins.
	6	 Go to the Business Center for Uniform and I.D. 	Business Center @ Gymnasium	5 mins.

D. CROSS-ENROLLEES	1	 Go to the Admissions Unit for submission of requirements and to secure Admission Slip (if from other school) 	Testing & Admission Office	5 mins.
	2	See the College dean for advising, open subjects and available slots.	CAFA Dean @ CAFA Enrollment Area	10 mins
	3	Proceed to enrollment area for computerized enrollment (Pre- assessment/registration).	CAFA Faculty	5 mins.
	4	Pay to the Cashier.	Cashier	5 mins.
	5	Get Certificate of Enrollment (COR) from the ORA.	Registrar's Office	5 mins.
E. FOR FRESHMEN STUDENTS	1	Get result of admission test from Testing office (for those who did not yet receive the result).	Testing & Admission Office	5 mins.
	2	 Proceed to enrollment area of Colleges for submission of documents and computerized enrollment (Pre- assessment/registration/PTC payment) 	CAFA Faculty	10 mins.
	3	Pay to the Cashier	Cashier	5 mins
	4	 Get Certificate of REGISTRATION (COR) from ORA 	Registrar's Office	5 mins.
	5	Go to the Business Center for the Uniform and I.D.	Business Center @ Gymnasium	10 mins.

		 Proceed to College enrollment area for Advising 	culty 10 mins.
F. OLD STUDENTS FROM 2 ND YEAR TO 4RTH YEAR	1	Scholastic delinquent students (Warning, Probation, and Dismissal in the college) should pass through the Guidance and Counseling Unit before being admitted for enrollment.	10 mine
	2	For the Preassessment/registration/PTC CAFA Faragement Payment	culty 5 mins.
	3	> Pay to the Cashier Cashier	5 mins.
	4	> Get Certificate of Enrollment (COR) from the ORA Registrar'	s Office 5 mins.
G. TRANSFEREES, SHIFTERS, RETURNEES, SECOND COURSERS, PROFESSIONAL EDUCATION SUBJECTS TAKERS		For shifters go to Guidance and Counseling Unit before going to the Admissions Unit for compliance of other requirements and to secure Admission Slip. Guidance @OSA B	5 mine
	1	For transferees, returnees, second coursers, and professional education takers, go to Admissions unit for compliance of requirements and to secure Admission Slip.	Admission 5 mins.
	2	do to respective College for Dean, CA	rairpersons, FA Faculty Enrolment 10 mins.

	3	 Proceed to enrollment area for computerized enrollment (Pre- assessment/registration/PTC Payment). 	CAFA Faculty	5 mins.
	4	> Pay to the Cashier.	Cashier	5 mins.
	5	Get Certificate of Enrollment (COR) from the ORA	Registrar's office	5 mins.
	6	Go to the Business Center for Uniform and I.D.	Business Center @ Gymnasium	5 mins.
H. CROSS-ENROLLEES	1	➤ Go to the Admissions Unit for submission of requirements and to secure Admission Slip (if from other school)	Testing & Admission Office	5 mins.
	2	See the College dean for advising, open subjects and available slots.	CAFA Dean @ CAFA Enrollment Area	10 mins
	3	Proceed to enrollment area for computerized enrollment (Pre- assessment/registration).	CAFA Faculty	5 mins.
	4	Pay to the Cashier.	Cashier	5 mins.
	5	For the ORA.	Registrar's Office	5 mins.

COLLEGE OF ARTS AND SOCIAL SCIENCES

CLIENT	STEP	ACTIVITY	PERSON-in- CHARGE	DURATION of ACTIVITY
A. For Freshmen Students	1	Get result of admission test from Testing Office (for	Admission	5 minutes
		those who did not yet receive the result).	a.aa.	
	2	Proceed to College enrollment area for the	CASS Faculty	10 minutes
		submission of documents for computerized		
		enrollment to secure certificate of pre-registration		
		(pre-assessment)		
	3	Pay to the Cashier the required Fees.	Cashier	5 minutes
	4	Get Certificate of Registration (COR) from the ORA.	ORA	5 minutes
		Go to the Business Center for the I.D., Uniform and		
	5	other items.	Business Center	10 minutes
B. OLD Students from 2 nd year to	1	Proceed to College enrollment area for computerized	CASS Faculty	10 minutes
4 th year		enrollment to secure certificate of pre-registration		
		(pre-assessment).		
	2	Pay to the Cashier the required Fees.	Cashier	5 minutes
	3	Get Certificate of Registration (COR) from the ORA.	ORA	5 minutes
	4	Go to the Business Center for renewal of I.D. (<i>if</i> needed).	Business Center	10 minutes
	5	Scholastic delinquent students (Warning, Probation	Guidance Office	20 minutes
		and Dismissal in the College) should pass through the		
		Guidance and Counseling Unit before being admitted		
		for enrollment.		

C. Transferees, Shifters, Returnees, Second Coursers, Professional Education Subjects Takers:	2 3 4 5	For transferees, returnees, second coursers, and professional education takers, go to Admissions Unit for compliance of requirements and to secure Admission Slip. Go to respective College for an advise on subjects to be taken upon validation by the ORA and for computerized enrollment to secure certificate of preregistration (<i>pre-assessment</i>). Pay to the Cashier the required Fees. Get Certificate of Enrollment (COR) from the ORA. Go to the Business Center for renewal of I.D (<i>if</i>	Admission CASS Faculty Cashier ORA Business Center	5 minutes 5 minutes 5 minutes 5 minutes 10 minutes
D. Cross-Enrollees	1 2 3 4 5	Go to the Admissions Unit for the submission of requirements and to secure Admission Slip (students from other school only) Go to the College where the subject/s can be cross enrolled and secure for the approval of the Dean. Proceed to respective College enrollment area for computerized enrollment to secure certificate of preregistration (pre-assessment). Pay to the Cashier the required Fees. Get Certificate of Enrollment (COR) from the ORA.	Admission Dean CASS Faculty Cashier ORA	5 minutes 2 minutes 10 minutes 5 minutes 5 minutes
E. For Graduating Students Enrolled in Thesis Writing	1 2 3 4 5	Go to the Dean's Office to get the Thesis Form 3 (<i>Notice of Payment for Thesis Defense</i>). See the thesis Coordinator for the signing of the form. Go to the Dean's Office for the assessment of <i>FEE</i> . Pay to the Cashier. Submit the O.R to the Thesis Coordinator	Clerk Thesis Coordinator Clerk Cashier Thesis Coordinator	1 minute 2 minutes 2 minutes 3 minutes 1 minute

F. For Graduating Students Enrolled in OJT	1	Get a copy of the <i>Waiver</i> , <i>Endorsement</i> and <i>Application Letter</i> for OJT.	Department Chair	2 minutes
	2	Go to the respective Department Chair for the	Department Chair	2 minutes
	3	Recommendation. Go to the Dean for the approval.	Dean	2 minutes
	4	Go to the Bean for the approval. Go to the respective supervisor in the workplace for	Work Supervisor	10 minutes
	_	the approval/acceptance of the endorsement.	W 1 C	10
	5	Ask the workplace supervisor for the	Work Supervisor	10 minutes
		evaluation/rating.		

COLLEGE OF BUSINESS AND ACCOUNTANCY

CLIENT	STEP	ACTIVITY	PERSON/OFFICE in-CHARGE	DURATION of ACTIVITY
A. FOR FRESHMEN STUDENTS	1	Get result of admission test from Testing Office (for those who did not yet receive the result).	Testing & Admission Office	5 mins.
	2	Proceed to enrollment area of CBA for submission of documents and assignment of section	CBA Faculty	10 mins.
	3	 Proceed to Room 210 for payment of PA fee and computerized enrolment/registration Get pre-assessment registration 	CBA Faculty	15 mins
	4	Pay to the Cashier	Cashier	5 mins.
	5	Get Certificate of Registration (COR) from the ORA	Registrar Office	5 mins.
	6	 Go to the Business Center for the Uniform and I.D. 	Business Office	10 mins.
B. OLD STUDENTS FROM 2 ND YEAR TO 4 TH YEAR		 Proceed to College enrollment area for Advising at designated room 	CBA Faculty	10 mins.
	1	Scholastic delinquent students (Warning, Probation, Dismissal in the College) should pass through the Guidance and Counseling Unit before being admitted for enrollment.	Guidance Office	10 mins.

	2	Pay PA fee and get the Pre- assessment/registration	CBA Faculty	10 mins.
	3	Pay to the Cashier	Cashier	5 mins.
	4	Get Certificate of Registration (COR) from the ORA	Registrar Office	5 mins.
C. GRADUATING STUDENTS WITH DEFICIENCIES	1	 Secure an evaluation of all subjects taken from ORA 	Registrar Office	10 mins
	2	 Fill up application form for requests of over loading 	Office of the Dean	15 min
	3	Secure approval of requests from concerned authorities	College Dean Director, ORA VP Academic Affairs	30 mins
	4	 Proceed to enrolment area and Pay PA fee and get the Pre- assessment/registration 	CBA Faculty	10 mins
	5	Pay to the Cashier	Cashier	5 mins
	6	Get Certificate of Registration (COR) from the ORA	Registrar Office	5 mins
D. TRANSFEREES, SHIFTERS, RETURNEES, SECOND COURSERS, PROFESSIONAL EDUCATION SUBJECTS TAKERS	1	 For Shifters go to the Guidance and Counseling Unit before going to the Admissions Unit for compliance of other requirements and to secure Admission Slip. 	Guidance Office	5 mins.
		For transferees, returnees, second coursers, and professional education takers, go to Admissions Unit for compliance of requirements and to secure Admission Slip.	Testing & Admission Office	5 mins.
	2	 Go to respective College for advising, open subjects and available slots. 	CBA Dean and CBA Faculty	10 mis.

	3	 Proceed to enrollment area for PA payment and computerized enrollment (Pre-assessment/registration 	CBA Faculty	10 mins.
	4	Pay to the Cashier.	Cashier	5 mins.
	5	• Get Certificate of Enrollment (COR) from the ORA.	Registrar Office	5 mins.
	6	 Go to the Business Center for Uniform and I.D. 	Business Center	5 mins.
E. CROSS-ENROLLEES	1	 Go to the Admissions Unit for submission of requirements and to secure Admission Slip (if from other school) 	Testing & Admission Office	5 mins.
	2	 See the College Dean for advising, open subjects and available slots. 	CBA Dean & Faculty	10 mins.
	3	 Proceed to enrollment area for PA Payment and computerized enrollment (Pre-assessment/registration 	CBA Faculty	10 mins.
	4	Pay to the Cashier.	Cashier	5 mins.
	5	Get Certificate of Enrollment (COR) from the ORA.	Registrar Office	5 mins.

COLLEGE OF COMPUTER STUDIES

CLIENT	STEP	ACTIVITY	PERSON-in- CHARGE	DURATION of ACTIVITY
A. For Freshmen Students	1	Get result of admission test from Testing Office (for	Admission	5 minutes
	2	those who did not yet receive the result). Proceed to enrollment area of Colleges for submission of documents and computerized	CCS Faculty	10 minutes
		enrollment (<i>pre-assessment</i>)		
	3	Pay to the Cashier.	Cashier	5 minutes
	4	Get Certificate of Registration (COR) from the ORA.	ORA	5 minutes
	5	Go to the Business Center for the I.D. and uniform.	Business Center	10 minutes
B. OLD Students from 2 nd year to 4 th year	1	Proceed to College enrollment area for computerized enrollment (<i>pre-assessment</i>).	CCS Faculty	10 minutes
	2	Pay to the Cashier.	Cashier	5 minutes
	3	Get Certificate of Registration (COR) from the ORA.	ORA	5 minutes
	4	Go to the Business Center for renewal of I.D. (<i>if</i> needed).	Business Center	10 minutes
	5	Scholastic delinquent students (Warning, Probation and Dismissal in the College) should pass through the Guidance and Counseling Unit before being admitted for enrollment.	Guidance Office	20 minutes

C. Transferees, Shifters, Returnees,	1	For transferees, returnees, second coursers, and	Admission	5 minutes
Second Coursers, Professional		professional education takers, go to Admissions Unit		
Education Subjects Takers:		for compliance of requirements and to secure Admission Slip.		
	2	Go to respective College for computerized enrollment (<i>pre-assessment</i>).	CCS Faculty	10 minutes
	3	Pay to the Cashier.	Cashier	5 minutes
	4	Get Certificate of Enrollment (COR) from the ORA.	ORA	5 minutes
	5	Go to the Business Center for renewal of I.D (<i>if needed</i>)	Business Center	10 minutes
D. Cross-Enrollees	1	Go to the Admissions Unit for the submission of requirements and to secure Admission Slip (<i>students from other school only</i>)	Admission	5 minutes
	2	See the College Dean for open subjects.	Dean	2 minutes
	3	Proceed to enrollment area for computerized enrollment (<i>pre-assessment</i>).	CCS Faculty	10 minutes
	4	Pay to the Cashier.	Cashier	5 minutes
	5	Get Certificate of Enrollment (COR) from the ORA.	ORA	5 minutes
E. For Graduating Students Enrolled in Thesis Writing	1	Go to the Dean's Office to get the Thesis Form 3 (Notice of Payment for Thesis Defense).	Clerk	1 minute
5	2	See the thesis Coordinator for the signing of the form.	Thesis Coordinator	2 minutes
	3	Go to the Dean's Office for the assessment of <i>FEE</i> .	Clerk	2 minutes
	4	Pay to the Cashier.	Cashier	3 minutes
	5	Submit the O.R to the Thesis Coordinator	Thesis Coordinator	1 minute

COLLEGE OF EDUCATION AND LABORATORY HIGH SCHOOL

COLLEGE OF EDUCATION General Enrollment Procedures

CLIENT	STEP	ACTIVITY	PERSON-in- CHARGE	DURATION of ACTIVITY
A. For Freshmen Students	1	-Get result of admission test from Testing Office (for those who did not yet receive the result)Proceed to the different room assign in the college for the English and Filipino Interview.	Testing & Admission Office	20 minutes
	2	Proceed to enrollment area of College for submission of documents including interview results and computerized enrollment (<i>Preassessment/registration/PTC Payment</i>)	COED Faculty	10 minutes
	3	Pay to the Cashier.	Cashier	5 minutes
	4	Get Certificate of Registration (COR) from the ORA.	ORA	5 minutes
	5	Go to the Business Center for the Uniform and I.D.	Business Center	10 minutes
B. OLD Students from 2 nd year to	1	-Proceed to College enrollment area for advising.	COED Faculty	10 minutes
4 th year		-Scholastic delinquent students (Warning, Probation and Dismissal in the College) should pass through the Guidance and Counseling Unit before being admitted for enrollment	Guidance Office	10 minutes

	2	Get the Pre-assessment/registration/PTC Payment	COED Faculty	5 minutes
	3	Pay to the Cashier.	Cashier	5 minutes
	4	Get Certificate of Registration (COR) from the ORA.	Registrar Office	5 minutes
C. Transferees, Shifters, Returnees, Second Coursers, Professional Education Subjects Takers:	1	-For Shifters go to the Guidance and Counseling Unit before going to the Admissions Unit for a Teacher Aptitude Test and for compliance of other requirements and to secure Admission Slip.	Guidance Office	15 minutes
		-For transferees, returnees, second coursers, and professional education takers, go to Admissions Unit for a Teacher Aptitude Test and for compliance of requirements and to secure Admission Slip.	Testing & Admission Office	15 minutes
	2	Go to respective College for advising, open subjects and available slots.	COED Dean's and COED Faculty	10 minutes
	3	Proceed to enrollment area for computerized enrollment (<i>Pre-assessment/registration/PTC Payment</i>).	COED Faculty	5 minutes
	4	Pay to the Cashier.	Cashier	5 minutes
	5	Get Certificate of Enrollment (COR) from the ORA.	Registrar Office	5 minutes
	6	Go to the Business Center for uniform and I.D	Business Center	5 minutes
I. Cross-Enrollees	1	Go to the Admissions Unit for the submission of requirements and to secure Admission Slip (if from other school)	Testing & Admission Office	5 minutes
	2	See the College Dean for advising, open subjects and available slots	COED Dean's and COED Faculty	10 minutes

3	Proceed to enrollment area for computerized enrollment (<i>Pre-assessment/registration</i>).	COED Faculty	5 minutes
4	Pay to the Cashier.	Cashier	5 minutes
5	Get Certificate of Enrollment (COR) from the ORA.	Registrar Office	5 minutes

LABORATORY HIGH SCHOOL

CLIENT	STEP	ACTIVITY	PERSON-in- CHARGE	DURATION of ACTIVITY
For Freshmen Students	1	Get result of admission test from Testing Office	Admission	5 minutes
		(for those who did not yet receive the result).		
	2	Proceed to High School enrollment area for the	LHS Faculty	10 minutes
		submission of documents for computerized		
		enrollment to secure certificate of pre-registration		
		(pre-assessment/Payment of PTA fee)		
	3	Pay to the Cashier the required Fees.		5 minutes
	4	Get Certificate of Registration (COR) from the	Cashier	5 minutes
		ORA.	ORA	
	5	Go to the Business Center for the I.D., Uniform		10 minutes
		and other items.	Business Center	

OLD Students from 2 nd year to 4 th year	1 2 3 4	Proceed to High School enrollment area for computerized enrollment to secure certificate of pre-registration (<i>pre-assessment/payment of PTA Fee</i>). Pay to the Cashier the required Fees. Get Certificate of Registration (COR) from the ORA. Go to the Business Center for renewal of I.D. (<i>if needed</i>).	Cashier ORA Business Center	5 minutes 5 minutes 10 minutes 20 minutes
C. LATE ENROLLEES (students who took summer classes)	1 2 3 4 5	Proceed to Proceed to High School enrollment area for computerized enrollment to secure certificate of pre-registration (<i>present summer grades/pre-assessment/payment of PTA Fee</i>). Pay to the Cashier the required Fees. Get Certificate of Registration (COR) from the ORA. Pay to the Cashier the required fees Go to the Business Center for renewal of I.D. (<i>if needed</i>).	LHS Faculty	5 minutes 10 minutes 5 minutes 5 minutes 10 minutes

C. Transferees	1	Proceed to the Principal's Office for Evaluation.	Principal	5 minutes
	2	Proceed to Admissions Unit to secure Admission	Admissions	5 minutes
		Slip.		
	3	Proceed to the Principal's Office for signing of	Principal	5 minutes
		Admissions Slip.		
	4	Proceed to the Admissions Unit for Compliance	Admissions	5 minutes
		of requirements.		
	5	Proceed to Proceed to High School enrollment	LHS Faculty	5 minutes
		area for computerized enrollment to secure		
		certificate of pre-registration (present summer		
		grades/pre-assessment/payment of PTA Fee).	Cashier	10 minutes
	6	Pay to the Cashier the required Fees.	ORA	5 minutes
	7	Get Certificate of Enrollment (COR) from the		10 minutes
		ORA.	Business Center	
	8	Go to the Business Center for the I.D., Uniform		
		and other items.		

COLLEGE OF ENGINEERING

CLIENT	STEP	ACTIVITY	PERSON-in- CHARGE	DURATION of ACTIVITY
A. Freshmen Students				
Submits the following placed inside the prescribed envelope: 1. Original copy of Report Card	1	Receives and checks submitted requirements, encodes applicant's name in the Enrollment System, and issues the Pre-Enrollment/Assessment Form.	Faculty	10 minutes
(Form 138)				
2. Photocopy of NSO authenticated				
Birth Certificate 3. Original copy of Certificate of Good Moral Character				
4. Two (2) pieces 2" x 2" colored pictures				
5. Original copy of College Admission Test result				
6. Original copy of National Career Assessment Examination (NCAE)				
7. Original copy of Health Examination Certificate				
8. Mailing envelope (long) with				
postage stamp 9. Filled-up Application Form				

Presents the Pre-Enrollment/Assessment Form and pays the assessed fees.	2	Receives payment, records transaction in the Enrollment System, and issues the Official Receipt (OR).	Cashier	5 minutes
Presents the Official Receipt.	3	Checks the Official Receipt and issues the Certificate of Registration (COR).	Registrar	2 minutes
B. Old Students Presents ID and Report of Grades.	1	Evaluates student's status (e.g. "Warning', etc.) and issues the Schedule Form or advises student to go to the Guidance and Counseling Unit.	Faculty	5 minutes
Presents filled-up Schedule Form.	2	Receives and checks Schedule Form, encodes the subjects in the Enrollment System, and issues the Pre-Enrollment/Assessment Form.	Faculty	10 minutes
Presents the Pre-Enrollment/Assessment Form and pays the assessed fees.	3	Receives payment, records transaction in the Enrollment System, and issues the Official Receipt (OR).	Cashier	5 minutes
Presents the Official Receipt.	4	Checks the Official Receipt and issues the Certificate of Registration (COR).	Registrar	2 minutes
C. Shifters				
Presents Application Form for Release and Acceptance approved by the Dean of the former college.	1	Approves or disapproves the application.	Dean	2 minutes
Presents approved Application Form for Release and Acceptance.	2	Updates records in the Enrollment System,	Admissions & Testing Personnel	5 minutes
Presents approved Application Form for Release and Acceptance.	3	Receives Application Form for Release and Acceptance and issues the Schedule Form.	Faculty	1 minute

Presents filled-up Schedule Form.	4	Receives and checks Schedule Form, encodes the subjects in the Enrollment System, and issues the Pre-Enrollment/Assessment Form.	Faculty	10 minutes
Presents the Pre-Enrollment/Assessment Form and pays the assessed fees.	5	Receives payment, records transaction in the Enrollment System, and issues the Official Receipt (OR).	Cashier	5 minutes
Presents the Official Receipt. D. Transferees, Returnees, and Second Coursers	6	Checks the Official Receipt and issues the Certificate of Registration (COR).	Registrar	2 minutes
Submits requirements (e.g. Transcript of Records, Birth Certificate, etc.).	1	Receives and checks requirements and issues Application for Acceptance Form.	Admissions & Testing Personnel	2 minutes
Presents Application for Acceptance.	2	Approves or disapproves application.	Dean	5 minutes
Presents approved Application for Acceptance.	3	Encodes student's information in Enrollment System.	Admissions & Testing Personnel	10 minutes
Presents approved Application for Acceptance.	4	Receives approved Application for Acceptance and issues the Schedule Form	Faculty	1 minute
Presents filled-up Schedule Form.		Receives and checks Schedule Form, encodes the subjects in the Enrollment System, and issues the Pre-Enrollment/Assessment Form.	Faculty	10 minutes
Presents the Pre-Enrollment/Assessment Form and pays the assessed fees.		Receives payment, records transaction in the Enrollment System, and issues the Official Receipt (OR).	Cashier	5 minutes
Presents the Official Receipt.		Checks the Official Receipt and issues the Certificate of Registration (COR).	Registrar	2 minutes

COLLEGE OF HUMAN KINETICS

CLIENT	STEP	SERVICE PROVIDED	PERSON-in- CHARGE	DURATION of ACTIVITY
A. For Freshmen Students	1	 Get result of admission test from Testing Office (for those who did not yet receive the result). 	Admission	5 minutes
	2	 Proceed to enrollment area of the College for submission of documents and computerized enrollment (pre-assessment) 	CHK Faculty/Staff	10 minutes
	3	 Pay to the Cashier 		<u> </u>
	4	• Get Certificate of Registration (COR) from	G 1:	5 minutes
		the ORA.	Cashier	5 minutes
	5	 Go to the Business Center for the I.D and 	ORA	10 : .
		Uniform	Business Center	10 minutes
D. O.I. D. Carradonata foroma 2nd record to	1	D 1. C 11 11		10 minutes
B. OLD Students from 2 nd year to 4 th year	1	 Proceed to College enrollment area for computerized enrollment (<i>pre-assessment</i>) 	CHK Faculty/Staff	10 minutes
	2	 Pay to the Cashier 		
	3	 Get Certificate of Registration (COR) from the ORA. 	Cashier ORA	5 minutes 5 minutes
	4	 Go to the Business Center for renewal of I.D (if needed) 	Business Center	10 minutes
	5	 Scholastic delinquent students (Warning, Probation and Dismissal in the College) 	Guidance Office	
		should pass through the Guidance and		
		Counseling Unit before being admitted for		
		enrollment.		

C. Transferees, Shifters, Returnees, Second Coursers, Professional Education Subjects Takers:	2 3 4 5	 For transferees, returnees, second coursers, and professional education takers, go to Admissions Unit for compliance of requirements and to secure Admission Slip. Go to respective College for computerized enrollment. (pre-assessment) Pay to the Cashier. Get Certificate of Enrollment (COE) from the ORA. Go to the Business Center for renewal of I.D (if needed) 	CHK Faculty/Staff Cashier ORA Business Center	5 minutes 5 minutes 5 minutes 5 minutes 10 minutes
D. Cross-Enrollees	2 3 4 5	 Go to the Admissions Unit for the submission of requirements and to secure Admission Slip (students from other school only) See the College Dean for open subjects. Proceed to enrollment area for computerized enrollment.(pre-assessment) Pay to the Cashier. Get Certificate of Enrollment (COR) from the ORA. 	Admission Dean CHK Faculty/Staff Cashier ORA	5 minutes 2 minutes 10 minutes 5 minutes 5 minutes
E. Other Concerns	1	See the college Dean or the Officer of the- Day	Dean OD	As needed

COLLEGE OF LAW

General Enrollment Procedures and Other Services

CLIENT	STEP	ACTIVITY	PERSON-in- CHARGE	DURATION of ACTIVITY
A. For Freshmen Students	1	Evaluation of OTR for Compliance of Article V,	ORA	15 minutes
		Section 23 of LEB Memorandum No. 1		
		(GENERAL AVARAGE OF 2.5 or 80)		
	2	Evaluation of OTR for 18 units of English, 18	ORA	10 minutes
		units of Social Science, and 6 units of		
		Mathematics Subjects.		
	3	Entrance Examination	Admission	4 hours
	4	Get result of admission test from Testing Office		
		(for those who did not yet receive the result).	College Clerk	5 minutes
	5	Applicant's Interview	Dean	20 minutes
	6	Proceed to College enrollment area for the		
		submission of documents for computerized	College Clerk	5 minutes
		enrollment to secure certificate of pre-registration		
		(pre-assessment)		
		Pay to the Cashier the required Fees.		
		Get Certificate of Registration (COR) from the	Cashier	10 minutes
		ORA.	ORA	10 minutes
		Go to the Business Center for the I.D.	Business Center	10 minutes

B. OLD Students from 2 nd year to 4 th year	2 3	Proceed to College enrollment area for computerized enrollment to secure certificate of pre-registration (<i>pre-assessment</i>). Pay to the Cashier the required Fees. Get Certificate of Registration (COR) from the	College Clerk Cashier ORA	10 minutes 5 minutes 5 minutes
		ORA.		
	4	Go to the Business Center for renewal of I.D. (<i>if needed</i>).	Business Center	10 minutes
	5	Scholastic delinquent students (Warning, Probation and Dismissal in the College) should pass through the Guidance and Counseling Unit before being admitted for enrollment.	Guidance Office	20 minutes
C. Transferees, Shifters, Returnees,	1	For transferees, returnees, second coursers, and	Admission	5 minutes
Second Coursers, Professional		professional education takers, go to Admissions		
Education Subjects Takers:		Unit for compliance of requirements and to secure		
	2	Admission Slip. Go to respective College for an advice on subjects to be taken upon validation by the ORA and for computerized enrollment to secure certificate of pre-registration (<i>pre-assessment</i>).	College Dean/ORA/College Clerk	10 minutes
	3	Pay to the Cashier the required Fees.	Cashier	5 minutes
	4	Get Certificate of Enrollment (COR) from the	ORA	5 minutes
	5	ORA. Go to the Business Center for renewal of I.D (if needed)	Business Center	10 minutes
D. Notarial Service	1	Acquire pertinent information from client	College Clerk	5 minutes
	2	Create specific document for the client's concern	College Dean	5 minues
	3	Payment for the notarial service	Cashier	5 minutes
	4	Client will get processed notarized document	College Dean/College Clerk	2 minutes

E. Free Legal Consultation for TSU Employees and Students	1	Acquire pertinent information upon logging in on the log book	College Clerk	5 minutes
Employees and Students	2 3	Consultation process Recommendation for specific case	College Dean College Dean	30 minutes 20 minutes

COLLEGE OF NURSING

CLIENT	STEP	ACTIVITY	PERSON/OFFICE in-CHARGE	DURATION of ACTIVITY
A. FOR FRESHMEN STUDENTS	1	Get result of admission test from Testing Office (for those who did not yet receive the result).	Testing & Admission Office (Main Campus)	10 mins.
	2	 Physical & Medical Examination (CBC,X-ray, Urinalysis, Pregnancy Test, Hepa B Vaccine) 	Fortune Clinic	1 hr
	3	 The students will be interviewed regarding their grades, result of their physical/medical exams, orientation on Enrolment Process 	Dean	30 mins1 hour
	4	 Proceed to enrollment area of Colleges for submission of documents and computerized enrollment 	CON Faculty	30 mins.
	5	Pay to the Cashier	Cashier	10 mins.
	6	Get Certificate of Registration (COR) from the ORA	Registrar Office (Main Campus)	30 mins.
	7	 Go to the Business Center for the Uniform, I.D. and Books 	Business Office (Main Campus)	15 mins.
B. OLD STUDENTS FROM 2 ND YEAR TO 4 TH YEAR (1 st semester and summer)	1	 Medical Exam (CBC,X-ray, Urinalysis, Pregnancy Test) 	Fortune Clinic	30mins
	2	Advising Scholastic delinquent students (Warning, Probation, Dismissal in the College, subject/s need to enroll) should pass through the Deans Office before being admitted for enrollment.	Dean	30 mins

	3	Proceed to College enrollment area	CON Faculty	15 mins.
	4	Pay to the Cashier	Cashier	10 mins.
	5	Get Certificate of Registration (COR) from the ORA	Registrar Office (Main Campus)	30 mins.
	6	• Go to the Business Center for the Books	Business Center (Main Campus)	15 mins.
B. OLD STUDENTS FROM 2 ND YEAR TO 4 TH YEAR (2 nd semester)	1.	 Advising Scholastic delinquent students (Warning, Probation, Dismissal in the College, subject/s need to enroll) should pass through the Deans Office before being admitted for enrollment. 	Dean	30 mins
	2	 Proceed to College enrollment area 	CON Faculty	10 mins
	3	Pay to the Cashier	Cashier	15 mins.
	4	Get Certificate of Registration (COR) from the ORA	Registrar Office (Main Campus)	30 mins
	5	Go to the Business Center for the Books	Business Center (Main Campus)	15 mins.
C. GRADUATING STUDENTS WITH DEFICIENCIES	1	• Secure an evaluation of all subjects taken from ORA	Registrar Office Dean	15 mins 30 mins
	2	Fill up application form for requests of over loading	Office of the Dean	15 min
	3	 Secure approval of requests from concerned authorities 	College Dean Director, ORA VP Academic Affairs	30 mins
	4	 Proceed to enrolment area and Pay PA fee and get the Pre- assessment/registration 	CBA Faculty	10 mins
	5	Pay to the Cashier	Cashier	15 mins
	6	 Get Certificate of Registration (COR) from the ORA 	Registrar Office	30 mins

D. TRANSFEREES, SHIFTERS, RETURNEES, SECOND COURSERS, PROFESSIONAL EDUCATION SUBJECTS TAKERS	1	For transferees they need to take comprehensive exam	CON Chairmen	2 hrs
	2	 For Shifters, transferees, returnees and professional education subject takers they will be interviewed regarding their grades (evaluation), Orientation about the enrollment process, advising, open subjects and available slots. 	Dean	30 mins-1 hr
	3	 Medical Examination ((CBC,X-ray, Urinalysis, Pregnancy Test, Hepa B Vaccine) 	Fortune Clinic	1 hr
	4	 Go to Admissions Unit for compliance of other requirements and to secure Admission Slip. 	Testing & Admission Office(Main Campus)	30 mins
	5	 Proceed to enrollment area for computerized enrollment 	CON Faculty	15 mins.
	6	 Pay to the Cashier. 	Cashier	15 mins.
	7	Get Certificate of Enrollment (COR) from the ORA.	Registrar Office (Main Campus)	30 mins.
	8	 For Shifters, transferees go to the Business Center for Uniform, I.D. and Books 	Business Center (Main Campus)	15 mins.
	9	• For returnees go to the Business Center for the Books	Business Center (Main Campus)	15 mins.
E. CROSS-ENROLLEES	1	 Go to the Admissions Unit for submission of requirements and to secure Admission Slip (if from other school) 	Testing & Admission Office (Main Campus)	15 mins.
	2	 See the College Dean for advising, open subjects and available slots. 	CON Dean	15 mins.
	3	 Proceed to enrollment area for computerized enrollment (Pre-assessment/registration). 	CON Faculty	15 mins.
	4	Pay to the Cashier.	Cashier	15 mins.
	5	Get Certificate of Enrollment (COR) from the ORA.	Registrar Office (Main Campus)	30 mins.

COLLEGE OF PUBLIC ADMINISTRATION

CLIENT	STEP	ACTIVITY	PERSON'S	DURATION
			/OFFICE RESPONSIBLE	OF SERVICE
	1	Get result of admission test from Testing Office (for those who did	Admission	5 minutes
		not yet receive the result)		
	2	Proceed to enrollment area of the College for submission of	CPA	5-10 minutes
A. For Freshmen		documents and undergo computerized enrollment to secure	Faculty/Clerk	
Students (1st year)		certificate of pre-registration (pre-assessment)		
	3	Pay to the Cashier the required fees.	Cashier	5 minutes
	4	Get Certificate of Registration (COR) from the Office of	ORA	5 minutes
		Registration and Admission (ORA)		
	5	Go to the Business Center for the issuance of I.D., Uniform and	Business Center	10 minutes
		other items.		
B. Old Students from	1	Proceed to College enrollment area to undergo computerized	CPA	5-10minutes
2nd year to 4th year		enrollment to secure certificate of pre-registration	Faculty/Clerk	
		(pre-assessment)		
	2	Pay to the Cashier the required fees.	Cashier	5 minutes
	3	Get Certificate of Registration (COR) from the (ORA).	ORA	5 minutes
	4	Go to Business Center for renewal of I.D. (if needed)	Business Center	10 minutes
	5	Scholastic delinquent students (Warning, Probation, Dismissal in	Guidance Office	5-10 minutes
		the College) should pass through the Guidance and Counseling		
		Unit before being admitted for enrollment.		
<i>C.</i> Transferees, Shifters,	1	For transferees, returnees, second coursers, and professional	Admission	5 minutes
Returnees, Second		education takers, proceed to the Admissions Office to submit		
Coursers, Professional		needed requirements and to secure Admission Slip.		
Education Subjects	2	Go to respective College for advisements on subjects to be taken	CPA	5-10 minutes
Takers:		upon validation by the ORA and thereafter, undergo	Faculty/clerk	
		computerized enrollment to secure certificate of pre-registration		

		(pre-assessment)		
	3	Pay to Cashier the required fees.	Cashier	5 minutes
	4	Get Certificate of Enrollment (COR) from the ORA	ORA	5 minutes
	5	Go to Business Center for renewal of I.D. (if needed)	Business center	10 minutes
D. Cross-Enrollees	1		Admission	5 minutes
D. Cross-Enronees	1	Go to the Admissions Unit for the submission of requirements and	Admission	3 illinutes
	_	to secure Admission Slip (students from other schools only).	D	2.5
	2	Go to the College where the subject/s can be cross-enrolled and	Dean	2-5 minutes
	3	secure Dean's approval to open the subject/s.	CPA	5 10 minutes
	3	Proceed to respective college enrollment area to undergo	=	5-10 minutes
		computerized enrollment to secure certificate of pre-	Faculty/Clerk	
		registration (pre-assessment) computerized enrollment (pre-		
	4	assessment).	Cahier	5 minutes
	4 5	Pay to Cashier the required fees.	ORA	
		Get Certificate of Enrollment (COR) from the ORA.	_	5 minutes
E. For New Graduate	1	Go to the Office of the Dean for the submission of requirements.	Dean	5 minutes
Students	2	Proceed to Room 101 for assessment of Admission Exam (P250.00)	Graduate Clerk	5 minutes
	3	Pay to Cashier the required fees	Cashier	5 minutes
	4	See the College Dean, take and pass the examination.	Dean	5-10 minutes
	5	Proceed to College enrollment area to undergo computerized	College	5 minutes
		enrollment to secure certificate of pre-registration	Faculty/Clerk	
		(pre-assessment)	,	
	6	Pay to the Cashier the required fees.	Cashier	5 minutes
	7	Get Certificate of Registration (COR) from the ORA.	ORA	5 minutes
	8	Go to Business Center for the issuance of the I.D.	Business Center	10 minutes
F. For Old Graduate	1	Proceed to College enrollment area to undergo computerized	CPA	5-10 minutes
Students		enrollment to secure certificate of pre-registration	Faculty/Clerk	
		(pre-assessment)	-	
	2	Pay to the Cashier the required fees.	Cashier	5 minutes
	3	Get Certificate of Registration (COR) from the ORA.	ORA	5 minutes
	4	Go to Business Center for the issuance of the I.D.	Business Center	10 minutes

FOR THESIS / DISSERTATION DEFENSE TRANSACTION

A. For Undergraduate	1	Go to the Office of the Dean to get form for notice of payment for thesis defense.	Clerk	2 minutes
Students (Thesis Defense)	2 3 4 5	See the Thesis Coordinator/Chairman for signing of the form See the College Clerk for assessment of fees. Pay to Cashier Present the Official Receipt (O.R.) to the College Clerk for recording purposes. End of Transaction	Thesis Coordinator Clerk Cashier Thesis Coordinator	5 minutes 5 minutes 5 minutes 5 minutes
B . For Graduate Students	1	Go to the Office of the Dean to accomplish the form Certification and Recommendation for Oral Examination.	Clerk	5 minutes
(Thesis/Dissertation Defense)	2	See the Dean and secure approval of Oral Examination. The Dean sets the date and venue of the Oral Examination and invites members of the Thesis/Dissertation Committee.	Dean	5 minutes
	3	See the College Clerk for assessment of fees.	Clerk	5 minutes
	4	Pay to Cashier the required fees.	Cashier	5 minutes
	5	Present the Official Receipt (O.R.) to the College Clerk for recording purposes.	Clerk	5 minutes
		End of Transaction		

COLLEGE OF SCIENCE

CLIENT	STEP	SERVICES PROVIDED	PERSON/OFFICE in- CHARGE	DURATION of ACTIVITY
A. FOR FRESHMEN STUDENTS	1	 Get result of admission test from Testing Office (for those who did not yet receive the result). 	Testing & Admission Office (Main Campus)	10 mins.
	2	 Physical & Medical Examination For Nursing Students only (CBC,X-ray, Urinalysis, Pregnancy Test, Hepa B Vaccine) 	TSU Clinic Fortune Clinic	1 hr
	3	 The students will be interviewed regarding their grades, result of their physical/medical exams, orientation on Enrolment Process 	Dean	30 mins1 hour
	4	 Proceed to enrollment area of Colleges for submission of documents and computerized enrollment 	COS Faculty Room	30 mins.
	5	Pay to the Cashier	Cashier	10 mins.
	6	Get Certificate of Registration (COR) from the ORA	Registrar Office (Main Campus)	30 mins.
	7	 Go to the Business Center for the Uniform, I.D. For Nursing Students only - Uniform, I.D. and Books 	Business Office (Main Campus)	15 mins.

B. OLD STUDENTS FROM 2 ND YEAR TO 4 TH YEAR (1 st semester and summer)	1	 For Nursing students only Medical Exam (CBC,X-ray, Urinalysis, Pregnancy Test) 	Fortune Clinic	30mins
	2	Advising Scholastic delinquent students (Warning, Probation, Dismissal in the College, subject/s need to enroll) should pass through the Deans Office before being admitted for enrollment.	Dean	30 mins
	3	Proceed to College enrollment area	COS Faculty Room	15 mins.
	4	Pay to the Cashier	Cashier	10 mins.
	5	• Get Certificate of Registration (COR) from the ORA	Registrar Office (Main Campus)	30 mins.
	6	• For Nursing Students only- Go to the Business Center for the Books	Business Center (Main Campus)	15 mins.
C. OLD STUDENTS FROM 2 ND YEAR TO 4 TH YEAR (2 nd semester)	1.	Advising Scholastic delinquent students (Warning, Probation, Dismissal in the College, subject/s need to enroll) should pass through the Deans Office before being admitted for enrollment.	Dean	30 mins
	2	 Proceed to College enrollment area 	COS Faculty Room	10 mins
	3	Pay to the Cashier	Cashier	15 mins.
	4	 Get Certificate of Registration (COR) from the ORA 	Registrar Office (Main Campus)	30 mins
	5	 For Nursing students only - Go to the Business Center for the Books 	Business Center (Main Campus)	15 mins.

D. GRADUATING STUDENTS WITH DEFICIENCIES	1	 Secure an evaluation of all subjects taken from ORA 	Registrar Office Dean	15 mins 30 mins
	2	 Fill up application form for requests of over loading 	Office of the Dean	15 min
	3	 Secure approval of requests from concerned authorities 	College Dean Director, ORA VP Academic Affairs	30 mins
	4	 Proceed to enrolment area and Pay PA fee and get the Pre- assessment/registration 	COS Faculty Room	10 mins
	5	Pay to the Cashier	Cashier	15 mins
	6	• Get Certificate of Registration (COR) from the ORA	Registrar Office	30 mins
E. TRANSFEREES, SHIFTERS, RETURNEES, SECOND COURSERS, PROFESSIONAL	1	 For transferees they need to take comprehensive exam 	COS Chairmen	2 hrs
EDUCATION SUBJECTS TAKERS	2	 For Shifters, transferees, returnees and professional education subject takers they will be interviewed regarding their grades (evaluation), Orientation about the enrollment process, advising, open subjects and available slots. 	Dean	30 mins-1 hr
	3	• For Nursing Students only - Medical Examination ((CBC,X-ray, Urinalysis, Pregnancy Test, Hepa B Vaccine)	Fortune Clinic	1 hr
	4	Go to Admissions Unit for compliance of other requirements and to secure Admission Slip.	Testing & Admission Office(Main Campus)	30 mins
	5	 Proceed to enrollment area for computerized enrollment 	CON Faculty	15 mins.
	6	• Pay to the Cashier.	Cashier	15 mins.

	7	• Get Certificate of Enrollment (COR) from the ORA.	Registrar Office (Main Campus)	30 mins.
	8	 For Shifters, transferees go to the Business Center for Uniform, I.D. and Books 	Business Center (Main Campus)	15 mins.
	9	For returnees go to the Business Center for the Books	Business Center (Main Campus)	15 mins.
F. CROSS-ENROLLEES	1	 Go to the Admissions Unit for submission of requirements and to secure Admission Slip (if from other school) 	Testing & Admission Office (Main Campus)	15 mins.
	2	 See the College Dean for advising, open subjects and available slots. 	CON Dean	15 mins.
	3	 Proceed to enrollment area for computerized enrollment (Pre- assessment/registration). 	CON Faculty	15 mins.
	4	Pay to the Cashier.	Cashier	15 mins.
	5	Get Certificate of Enrollment (COR) from the ORA.	Registrar Office (Main Campus)	30 mins.

COLLEGE OF TECHNOLOGY

CLIENT	STEP	SERVICES PROVIDED	PERSON/OFFICE in-CHARGE	DURATION of ACTIVITY
A. FOR FRESHMEN STUDENTS	1	Get result of admission test from Testing Office (for those who did not yet receive the result).	Testing & Admission Office	5 mins.
	2	Proceed to enrollment area of Colleges for submission of documents and computerized enrollment (Pre- assessment/registration/PTC Payment)	CT Faculty (CT Accreditation Rm.)	10 mins.
	3	❖ Pay to the Cashier	Cashier (San Isidro)	5 mins.
	4	❖ Get Certificate of Registration (COR) from the ORA	Registrar's Office (San Isidro)	5 mins.
	5	Go to the Business Center for the Uniform and I.D.	Business Center @ Gymnasium	10 mins.
B. OLD STUDENTS FROM 2 ND YEAR		 Proceed to College enrollment area for Advising 	CT Faculty (CT Accreditation Rm.)	10 mins.
TO 4 TH YEAR	1	Scholastic delinquent students (Warning, Probation, Dismissal in the College) should pass through the Guidance and Counseling Unit before being admitted for enrollment.	Guidance Office @ OSA Bldg.	10 mins.
	2	 Get the Pre-assessment/registration/PTC Payment 	CT Faculty (CT Accreditation Rm.)	5 mins.
	3	❖ Pay to the Cashier	Cashier (San Isidro)	5 mins.
	4	❖ Get Certificate of Registration (COR) from the ORA	Registrar's Office (San Isidro)	5 mins.

C. TRANSFEREES, SHIFTERS, RETURNEES, SECOND COURSERS, PROFESSIONAL EDUCATION SUBJECTS TAKERS	1	For Shifters go to the Guidance and Counseling Unit before going to the Admissions Unit for compliance of other requirements and to secure Admission Slip. Guidance Office @ OSA Bldg. Slope.	5 mins.
		 For transferees, returnees, second coursers, and professional education takers, go to Admissions Unit for compliance of requirements and to secure Admission Slip. Testing & Admission Office 	5 mins.
	2	❖ Go to respective College for advising, open subjects and available slots.CT Chairpersons, Dean, CT Faculty @ CT Enrolment Area	10 mis.
	3	 ❖ Proceed to enrollment area for computerized enrollment (Preassessment/registration/PTC Payment) CT Faculty (CT Accreditation Rm.) 	5 mins.
	4	❖ Pay to the Cashier. Cashier (San Isidro)	5 mins.
	5	❖ Get Certificate of Enrollment (COR) from the ORA. Registrar's Office (San Isidro)	5 mins.
	6	Go to the Business Center for Uniform and I.D. Business Center @Gymnasium	5 mins.
D. CROSS-ENROLLEES	1	❖ Go to the Admissions Unit for submission of requirements and to secure Admission Slip (if from other school) Testing & Admission Office	5 mins.
	2	 See the College Dean for advising, open subjects and available slots. CT Dean @ CT Enrolment Area 	10 mins.
	3	 Proceed to enrollment area for computerized enrollment (Preassessment/registration). CT Faculty (CT Accreditation Rm.) 	5 mins.
	4	❖ Pay to the Cashier.Cashier (San Isidro)	5 mins.
	5	❖ Get Certificate of Enrollment (COR) from the ORA. Registrar's Office (San Isidro)	5 mins.

GRADUATE STUDIES

CLIENT	STEP	ACTIVITY	PERSON-in- CHARGE	DURATION of ACTIVITY
A. For New Graduate Students	1 2	Submit the necessary requirements Take the Admission Exam	GS Office	5 minutes
	3	Proceed to College enrollment area for the computerized enrollment to secure certificate of pre-registration (<i>pre-assessment</i>)	GS Faculty	30 minutes
	4 5	Pay to the Cashier the required Fees. Get Certificate of Registration (COR) from the ORA.	Cashier ORA Business Center	5 minutes 5 minutes
	6	Go to the Business Center for the I.D.		10 minutes
B. OLD Graduate Students	1 2 3 4	 Proceed to College enrollment area for computerized enrollment to secure certificate of pre-registration (<i>pre-assessment</i>). Pay to the Cashier the required Fees. Get Certificate of Registration (COR) from the ORA. Go to the Business Center for renewal of I.D. (<i>if needed</i>). 	CASS Faculty Cashier ORA Business Center	10 minutes 5 minutes 5 minutes 10 minutes

C. For Student Transferees and	1	• For transferees and returnees go to the	Clerk	5 minutes
Returnees	2 3 4 5	 Graduate Studies office for the evaluation. Go to respective College for an advice on subjects to be taken for computerized enrollment to secure certificate of preregistration (<i>pre-assessment</i>). Pay to the Cashier the required Fees. Get Certificate of Enrollment (COR) from the ORA. Go to the Business Center for renewal of I.D (<i>if needed</i>) 	GS Faculty Cashier ORA Business Center	10 minutes 5 minutes 5 minutes 10 minutes
E. For Students who will take the Comprehensive Examination	1	• Secure a comprehensive application form at the GS Office and other requirements	Clerk	1 minute
Comprehensive Examination	2	• Go to the Registrar's office for the evaluation	ORA	2 minutes
	3	 of grades. Go to the GS office for the assessment of the comprehensive review and examination fee 	Clerk	2 minutes
	4 5	 Pay to the Cashier the required Fees. Photocopy the application form and submit the original copy at the GS Office 	Clerk	3 minutes 1 minute
	6	• Check the schedule of the review and exam at the GS Office	Clerk	
F. For Students Enrolled in Thesis and Dissertation Writing	1 2	 Go to the Dean for the assignment of Adviser Secure a Schedule Form from your respective colleges for the defense schedule and inform 	Dean Dean/Program Coordinator	2 minutes 2 minutes
	3	you panel • Proceed to the Dean's office for the assessment of defense fees	Clerk	2 minutes 10 minutes
	4	• Pay to the Cashier the required Fees and submit the Official Receipt of the defense to the adviser on the day of defense	Cashier	10 minutes

G. For Students who will avail the	1	Proceed to the GS Computer Laboratory and	Clerk	5 minutes
GS Internet connection		present the official receipt or Certificate of		
		Registration to the person in charge		
	2	Get an internet card or register your laptop at	Clerk	5 minutes
		the GS Computer Laboratory		

ADMISSION OFFICE

PROCESSING OF ADMITTING NEW FRESHMEN STUDENTS, TRANSFEREES, SECOND COURSER, PROFESSIONAL EDUCATION SUBJECTS TAKERS, SHIFTERS AND RETURNEES

Schedule of Availability of Service:

Tuesday to Friday

7:00 a.m. – 12:00 noon

1:00 p.m - 6:00 p.m.

Who May Avail of the Service:

- A. New Freshmen Students (College and Secondary)
 - 1. Has not failed the College Admission Test
- B. Second Courser and Professional Education Subject Takers
 - 1. Graduate of Any four year course.
- C. Transferees
 - 1. Has no incomplete and failing grades from their school (Private or Public) excluding SUC's.
- D. Shifters
 - 1. Students who are officially enrolled and decided to change/ shift their course.
- E. Returnees
 - 1. Students who wants to continue their studies.

What are the Requirements:

New Freshmen Students

- 1.Report Card, Form 138(Original Copy)
- 2. Certificate of Good Moral character(Original)
- 3. Photocopy of NSO Authenticated Birth Certificate
- 4. 2pcs. 2x2 colored pictures(taken within the last six months)
- 5. Health examination certificate (Original Copy)

- 6. TSU-College/Secondary Admission Test Result(Original Copy)
- 7. Accomplished Application Form for College/Secondary Enrollment
- 8. Enrollment Envelope (Available at the TSU Business Center)
- 9.Self-Stamped Mailing Envelope

B. Second Courser and Professional Education Subject Takers

- 1. Official Transcript of Records (Original Copy with S.O/ROG No.
- 2. Machine Copy of Authenticated (NSO0 Birth Certificate
- 3. Machine Copy of Authenticated (NSO) Marriage Certificate for female married students
- 4. 2pcs. 2x2 colored pictures (taken within the last six months)
- 5. Accomplished application form for admission

C. Transferees

- 1. Transfer Credentials
- 2. Copy of grades (Original & Machine Copy)
- 3. Machine Copy of Authenticated (NSO)Birth Certificate
- 4. Machine Copy of Authenticated (NSO) Marriage Certificate for female married students
- 5. 2pcs. 2x2 colored pictures (taken within the last six months)
- 6. Certificate of Good Moral Character
- 7. Health Examination certificate
- 8. Self-Stamped long envelope
- 9. Accomplished application form for admission

D. Shifters

- 1. Evaluation of grades
- 2. Accomplished application form for admission

E. Returnees

- 1. Evaluation of grades
- 2. Accomplished application form for admission

STEP	APPLICANT/ CLIENT	ACTIVITY	DURATION OF ACTIVITY (Under normal Circumstances)	Person in Charge	Fee	Form
1	I. NEW FRESHMEN STUDENTS (COLLEGE/SECONDARY) Get Admission Test Result at the Testing Office (for those who do not have yet the result)	Give copy of the Test Result, Application Form and provide clarifications, if necessary.	3 minutes	Testing Staff		Testing Permit (Claiming Stub)
2	Go to respective Colleges to submit requirements to College Admission Coordinator	•Check the following requirements: -Report Card, Form 138(Original Copy) -Certificate of Good Moral character(Original) -Photocopy of NSO Authenticated Birth Certificate -2pcs. 2x2 colored pictures(taken within the last six months) -Health examination certificate (Original Copy) -TSU-College/Secondary Admission –Test Result(Original Copy) -Accomplished Application Form for College/Secondary Enrollment -Enrollment Envelope (Available at the TSU Business Center) -Self-Stamped Mailing Envelope •Give the student applicant a schedule slip with Student Number	10 minutes	In-Charge of Admission (Faculty)		Use of the checklist of requirements found at the TSU brown envelope
3	Proceed to enrolment area of the College for computerized enrolment and present the schedule slip to the encoder	Encode the Schedules in the Enrollment System and then issue the Pre-assessment Form	3 minutes	Faculty In-Charge		

4	Pay the fees (specified at the Pre-Assessment Form) to the Cashier	Process payment and issue O.R.	2 minutes	Cashier	
5	Proceed to ORA and present the O.R. to get Certificate of Registration (COR)	Process and issue Certificate of Registration	1 minute	ORA Staff	
	II. SECOND COURSER AND PROFESSIONAL EDUCATION SUBJECTS TAKERS				
1	Go to Admissions Unit (near Testing Center) submit requirements and get Application Form	•Check the following requirements: -Official Transcript of Records (Original Copy with S.O/ROG NoMachine Copy of Authenticated (NSO) Birth Certificate -Machine Copy of Authenticated (NSO) Marriage Certificate for female married students -2pcs. 2x2 colored pictures (taken within the last six months) -Accomplished application form for admission •Give copy of the Application Form and Personal Data Form	10 minutes	Admission Staff	Application Form for Second Courser and Prof. Educational Subjects Takers
2	Proceed to ORA and present the Application Form (attach Machine copy of the OTR)	Checking of Subjects to be Validated or Accredited	5 minutes	In-Charge of Records	
3	Go to respective College Dean for signing of Application Form	Signing of application Form (The College Dean shall be responsible for the availability of slot) Encode Personal Profile in the Enrollment	1 minute	College Dean	

4	Get Admission Slip and Submit Application Form	System and Give Admission Slip	3 minutes	Admission Staff	
5	Proceed to enrollment area of the College for computerized enrollment and submit Admission slip	Enroll (Encoding of Schedules)	5 minutes	Faculty In-Charge	
	III. TRANSFEREES				
1	Go to Admissions Unit (near Testing Center) submit requirements and get Application Form	•Check the following requirements: -Transfer Credentials -Copy of grades (Original & Machine Copy) -Machine Copy of Authenticated (NSO) Birth Certificate -Machine Copy of Authenticated (NSO) Marriage Certificate for female married students -2pcs. 2x2 colored pictures (taken within the last six months) -Certificate of Good Moral Character -Health Examination certificate -Self-Stamped long envelope -Accomplished application form for admission •Give copy of the Application Form and Personal Data Form	10 minutes	Admission Staff	Application Form for Transferees
2	Proceed to ORA and present the Application Form (attach Machine copy of the OTR)	3	5 minutes	In-Charge of Records	
3	Go to respective College Dean for signing of Application Form	Signing of application Form (The College Dean shall be responsible for the availability of slot)	1 minute	College Dean	

5	Get Admission Slip and Submit Application Form for Transferee Proceed to enrollment area of the College	,	3 minutes 5 minutes	Admission Staff Faculty	
	for computerized enrollment and submit Admission Slip			In-Charge	
	IV. SHIFTERS AND RETURNEES			In-Charge	Application
1	Get Evaluation Form or Report of Grades in ORA	Give Evaluation Form or Report of Grades	1 minute	of Records	Form for Shifters/Returnees
2	Go to Admissions Unit (near Testing Center) submit requirements and get Application Form		1 minute	Admission Staff	
3	Go to College Dean (from Current Course to New Course Applied) for signing of Application Form	Signing of Application Form for Release and Acceptance	1 minute	College Dean	
4	Get Admission Slip and Submit Application Form for Shifter/ Returnee	Change the Course and Curriculum in the Enrollment System (Shifter) and Give Admission Slip	5 minutes	Admission Staff	
5	Proceed to enrollment area of the College for computerized enrollment and submit Admission slip	Enroll (Encoding of Schedules)	5 minutes	Faculty In-Charge	
	,	END OF TRANSACTION		<u>'</u>	•

OFFICE OF ENDOWMENT

Paraan para makuha/makapagrenew ng scholarship

Note: You are requested to strictly follow the scholarship procedure below to ensure the smooth flow of your scholarship assistance/renewal.

Step 1:	1. Ipakita ang mga requirements (See List Requirements)						
_	2. Humingi ng scholarship form at ipaphotocopy ng tatlo						
Step 2:	1. Sulatan ang mga forms ng naaayon sa mga hinihinging detalye at ipapirma ang mga nasulatang tatlong(3) pirasong						
	scholarship form kasama ang isang kopya ng mga requirements						
	(Ilagay ang "N/A" kung ang sagot ay <i>not applicable</i> .)						
	2. Hintayin mapirmahan ng scholarship head ang mga scholarship forms.						
Step 3:	1. Kunin ang napirmahang scholarship forms ng scholarship head.						
	2. Magbayad ng P20.00 para sa Academician Society Membership Fee						
	(Membership Fee may vary as per approved resolution)						
	3. Pirma para sa President's Approval ng scholarship form.						
	4. Magsubmit ng isang kopya ng approved scholarship form kasama ng mga requirements.						
Step 4:	Magsubmit ng isang kopya ng fully accomplished at approved scholarship form at magpare-assess.						
Step 5:	Magbayad ng fees(Kung may dapat pang bayaran)						
Step 6:	Bumalik sa pasukan para sa student rendership schedule form						

For inquiries: Please see the Director of Scholarship, Dr. Elsie M. Canlas or Ms. Grace Capan. Tel. No. 045-982-0041

Requirements:

For Valedictorian and Salutatorian Applicants

- 1. College Entrance Examination Result
- 2. High School Report Card
- 3. Certification from School Principal or Guidance Counselor that the applicant is the Valedictorian/Salutatorian in the number of graduates in their batch(must be at least 40 students graduated from their batch)
- 4. Pre-Registration/Assessment
- 5. 1 pc -1x1 or 2x2 ID Picture

For University and College Scholarship Applicants

- 1. Original copy of Report of Grades (Previous Semester)
 General Weighted Average(GWA) 1.45- For University Scholar Applicant
 General Weighted Average(GWA) 1.75 For College Scholar Applicant
- 2. Pre-Registration/Assessment or Certificate of Registration(This Semester)
- 3. Personal Information Sheet(Available at the Scholarship Unit)

Note: Other Scholarship Program may require additional Requirements. Please see list of requirements at the scholarship program.

LIST OF SCHOLARSHIP PROGRAM

- Academic/Entrance Scholarship Grant(Valedictorian, Salutatorian, University & College)
- Investment Scholarship Fund
- Athletics Study Grant
- Study Grant for the Dependent Children of TSU Personnel/Faculty
- Study Grant for the Dependent Children of Barangay Officials
- Sangguniang Kabataan Officials Scholarship Grant
- TSU Performing Arts Study Grant
- Members of Cultural Minority Scholarship Grant
- ROTC Cadette/Cadette Officers Study Grant
- Student Leadership Scholarship Grant
- Student Journalism Scholarship Grant
- TSU Board of Regent Scholarship Grant
- Dependent Children of AFP Personnel

- DND-CHED-PASUC Scholarship
- CHED One-Town-One Scholar

LOCAL GOVERNMENT SCHOLARSHIP PROGRAM

- Tarlac City Enhanced Scholarship Program Tarlac City Technical
- Vocational Scholarship Program (For 2 years course only) Local
- Government of Camiling Scholarship Grant Local Government of Sta. Ignacia Scholarship Grant
- Group/Individual/Association/Agency/Company Scholarship
- Tarlac Peoples Economic Council, INC. Scholarship GSIS Scholarship S.M
- Foundation, INC. THS BATCH 60' Scholarship Unison Co. Memorial
- Foundation Scholarship Aguman Capampangan Australia Scholarship
- Department of Science and Technology SEI Scholarship Esperanza Paz
- Scholarship Bernarda D. Pascual Scholarship S.P.Q. Scholarship C.P.Q.
- Scholarship Engr. Eddie and Nina David Scholarship
- BUTR Party List CIBAC Party List ACE Party List
- Party List Scholarship
- Diwa Party List

HEALTH SERVICE UNIT

I MEDICAL

SERVICES	PERSON'S RESPONSIBLE	CLIENTS
1. Provide physical examination - The clinic conducts physical examination for students, faculty and non-teaching personnel's.	University physician, Nurses	Students, Faculty and Personnel's
2. Consultations - The university physician provides free consultation on uncomplicated medical cases. Prescribes medicines and the on duty nurse gives available medication for symptomatic relief of student/personnel illness. Complicated cases are referred to tertiary hospital of choice, for thorough evaluation and medical management.	University physician, Nurses	Students, Faculty and Personnel's
 3. Provides general medical visits – in general medical concerns. You may walk in to avail of the following: Blood Pressure check Sugar test Height and weight ECG Nebulization 	University physician, Nurses	Students, Faculty and Personnel's

4.	Immunization (Flu, cervical and other vaccines)	University physician, Nurses	Students, Faculty and Personnel's
5.	Issuance of medical certificate	University physician, Nurses	Students, Faculty and Personnel's
6.	Provides wellness disease lectures and seminar	University physician, Nurses	Students and Faculty
7.	Provides health screenings e.g. Osteoporosis, Diet counseling, FBS, CBC, ECG and others	University physician, Nurses and Volunteers	Students, Faculty and Personnel's
8.	Medical assistance on different university activities, e.g. Intramurals, SCUAA, SCUFAR, Educational fieldtrips and seminars.	University physician, Nurses and Volunteers	Students, Faculty and Personnel's

STEP	SERVICE PROVIDED	DURATION OF ACTIVITY	PERSON-IN-CHARGE
1. Visits clinic for evaluation and management (History and physical examination)	Under normal circumstances	3 to 5 minutes	University Physician, University Nurses
	Based on the assessment of the university physician or nurse, minor illness or injuries may be handled in the school clinic and would be treated appropriately. The following conditions are classified as Minor Illness and Injuries: Small cuts, scratches, scrapes, pencil wounds Itching Bumps, bruises, minor sprains Stomachaches (due to LBM, hyperacidity, dyspepsia) Headaches Rashes Diarrhea Nausea and Vomiting Fever Body aches and pain B – EMERGENCY / MAJOR CASES – In case of emergencies, the physician/nurses conducts an initial assessment to evaluate the severity of the condition whether it can be	As per case basis	University Physician, University Nurses

	manage in the medical clinic or for immediate transfer to the hospital of choice. Parents and or guardians are notified regarding the status of the patient. The following conditions/illness are classified as Emergency/Major cases: • Fractures • Lacerated wounds • Difficulty of breathing • Severe stomachache • Seizure • Eye injuries	As per case basis	University Physician, University Nurses
2. Conducts immunization of vaccines	Vaccinations of Flu and other vaccines	5 minutes	University Physician, University Nurses
3. Conducts wellness disease lectures	Lecture and Seminar	1 to 2 hours	University Physician, University Nurses
4. Provides health screenings	Osteoporosis, FBS, CBC, ECG, Diet counseling and others	As per case basis	University physician, Nurses and Volunteers
5. Medical assistance	Medical assistance on different university activities, e.g. Intramurals, SCUAA, SCUFAR, Educational fieldtrips and seminars.	As per case basis	University Physician, University Nurses

II DENTAL

A. Scheduling of Patients

STEP	APPLICANT / CLIENT	SERVICE PROVIDER	DURATION OF ACTIVITY (Under normal circumstances)	PERSON IN CHARGE	FEE	FORM
1.	Client would determine his availability based on the appointment schedule for the week and his scheduled classes.	Processing the availability of the student's schedule to the appointment record of the clinic	20 seconds	Dentist / Dental Aide	None	
2	Present Certificate of Registration (COR) to attest that the student is currently enrolled in that particular semester	Check validity of the COR	5 seconds	Dentist/ Dental Aide	none	
3	Old patients will retrieve dental records to check their last visit to the clinic.	Check the last treatment	5 seconds	Dentist/ Dental Aide	none	
4	The student will write his name on date available date on the appointment record.	Make final confirm regarding schedule	5 seconds	Dental Aide	none	

5	If patient is below 18 years old and would like to Dental extraction, following steps should be taken. a. Fill out parents consent form to be signed by the parents. b. Will present consent, on scheduled appointment date prior to the dental extraction.	a. Provide parent consent form to the student.b. Validate and check consent.	a. Dentist/dental aideb. Dentist/dental aide	5 sec 5 sec	none	/
---	--	---	---	----------------	------	---

LIBRARY SERVICES

1. Library Reference Assistance

Schedule of availability: Monday to Saturday

Who may avail of the service: Students, Faculty and Staff

Duration: 5 minutes

HOW TO AVAIL OF THE SERVICE

Steps	Applicant/Client Activity	Service Provider/ Unit	Duration of Activity	Person In-Charge	Fees	Output
1	Request assistance on the location of materials to use or borrow	All TSU Libraries	1 mins.	Librarian/ Assistant	none	Needs assessed by the librarian
2	Use of OPAC	All TSU Libraries	1 mins.	Librarian/ Assistant	none	Call number of the book is identified
3	Book is checked by the shelf	All TSU Libraries	3 mins.	Librarian/ Assistant	none	Book is located and read/ browsed by the client

2. Borrowing and Returning of Books/materials

Schedule of availability: Monday to Saturday

Who may avail of the service: Students, Faculty and Staff

Duration: 6 minutes

HOW TO AVAIL OF THE SERVICE

Steps	Applicant/Client Activity	Service Provider/ Unit	Duration of Activity	Person In- Charge	Fees	Output
1	Borrowing: Client selects the material for borrowing	All TSU Libraries	1 min.	Librarian/ Assistant	none	Book or material is checked
2	Present Library Card/ Employee ID at the circulation counter, filling up the book card and logbook	All TSU Libraries	2 mins.	Librarian/ Assistant	none	Verification of ID/ Library Card. Material is checked out under the name of the borrower
3	Returning: Present borrowed book	All TSU Libraries	1 min.	Librarian/ Assistant	none	Checked students/ faculty ID
4	Book is scanned	All TSU Libraries	1 min.	Librarian/ Assistant	none	Books are checked for damages and removing from the files of Books Borrowed
5	Pay the penalty for overdue if any	All TSU Libraries	1 min.	Librarian/ Assistant	none	Record fines in the logbook and the book is returned in the shelf

3. Computer/Internet Access

Schedule of availability: Monday to Saturday

Who may avail of the service: Students, Faculty and Staff

Duration: 3 minutes

HOW TO AVAIL OF THE SERVICE

Steps	Applicant/Client Activity	Service Provider/ Unit	Duration of Activity	Person In-Charge	Fees	Output
1	Presenting of Library Card and ID	Main Library		Librarian/ Assistant	none	Checked students/ faculty ID
2	Log-in using the Logbook	Main Library	1 min.	Librarian/ Assistant	none	client assisted
3	Look for vacant PC	Main Library	1 min.	Librarian/ Assistant	none	client assisted
4	PC utilized	Main Library	1 min.	Librarian/ Assistant	none	monitoring the students activities

4. Photocopying of Library Materials

Schedule of availability: Monday to Saturday

Who may avail of the service: Students, Faculty and Staff

Duration: 6 minutes

HOW TO AVAIL OF THE SERVICE

Steps	Applicant/Client Activity	Service Provider/ Unit	Duration of Activity	Person In-Charge	Fees	Output
1	Select material for photocopying	All TSU Libraries	2 mins.	Librarian/ Assistant	none	
2	Presenting of Library Card and ID with the material to check out for photocopying	All TSU Libraries	1 min.	Librarian/ Assistant	none	Checked students/ faculty ID
3	Log name in the Logbook for Photocopying	All TSU Libraries	1 min.	Librarian/ Assistant	none	
4	Check out the book	All TSU Libraries	1 min.	Librarian/ Assistant	none	Book or material has been checked out for the client
5	Returning of the book from photocopying	All TSU Libraries	1 min.	Librarian/ Assistant	none	Book is returned on the shelf

5. Signing of Library Clearances

Schedule of availability: Monday to Saturday

Who may avail of the service: Students, Faculty and Staff

Duration: 3 minutes

HOW TO AVAIL OF THE SERVICE

Steps	Applicant/Client Activity	Service Provider/ Unit	Duration of Activity	Person In-Charge	Fees	Output
1	Presentation of clearance form and ID	All TSU Libraries	1 min.	Librarian/ Assistant	none	Check entries on the form and validity of IDs
2	Checking of student/ faculty/ staff account	All TSU Libraries	1 min.	Librarian	none	Unreturned books or overdue accounts are checked
3	Signing of clearance	All TSU Libraries	1 min.	Librarian	none	Signed clearance

6. Referral Service

Schedule of availability: Monday to Saturday

Who may avail of the service: Students, Faculty and Staff

Duration: 4 minutes

HOW TO AVAIL OF THE SERVICE

Steps	Applicant/Client Activity	Service Provider/ Unit	Duration of Activity	Person In-Charge	Fees	Output
1	Presentation of Library Card and ID	All TSU Libraries	1 min.	Librarian/ Assistant	none	Check ID and Library Card for validity
2	Log name on Logbook for Referrals Issued	All TSU Libraries	1 min.	Librarian/ Assistant	none	
3	Provide information as to location of institution to visit	All TSU Libraries	2 mins.	Librarian	none	Referral letter issued to client

(end of transaction)

OFFICE OF PROFESSIONAL DEVELOPMENT AND CONSULTANCY SERVICE

Schedule of Availability of Service:

Tuesday – Friday 7.00-12.00M.; 1.00-6.00P.M.

Who May Avail of the Service:

University personnel and outside clients

What are the requirements:

- 1. Valid I.D.
- 2. Corporate authorization
- 3. Payment of reservation fees

Duration:

1 hour

Step	Client	Service Provider	Duration of Activity	Person In charge	Fees	Form
1.	Fill up training/consultancy needs assessment form	Receive accomplished training/consultancy needs assessment form	30 minutes	Office Director	(to be negotiated)	Training/Consultancy Needs Assessment Form
2.	Finalize professional development/Consultancy arrangements	Issue order of payment of reservation fee and advise client to be assessed and pay to the cashier	20 minutes	Professional Development/Consultancy personnel	(to be negotiated on per project bans)	Payment Assessment Form
3.	Assess bill and pay to the Cashier	Process assessment, payment, and issue Official Receipt	10 minutes	Assessment personnel and Cashier	Reservation Fee	Assessment Form and Payment Order

OFFICE OF STUDENT AFFAIRS

GUIDANCE AND COUNSELING CENTER

Type of Transaction	Client	Purpose	Requirement	Processing Time	Attending Staff	Fees	Form
1. Issuance of Certificate of Good Moral Character	Undergraduate	Scholarship/OJT/work/etc.	Certificate of Registration (COR)	10 Minutes	Guidance Director / Guidance Counselor/ Clerk	P20.00	N/A
		Transfer	Honorable Dismissal/Transcript of Records (TOR)	20 Minutes	Guidance Director / Guidance Counselor/ Clerk	P20.00	Exit Counseling / Interview
		Authentication of Certificate of Good Moral Character	Original Copy of Certificate of Good Moral Character	15 Minutes	Guidance Director / Guidance Counselor/ Clerk	P10.00	N/A
	Graduate	Employment / Enrolment / Admission to Graduate Studies / Second Course	Diploma/ Transcript of Records (TOR)	10 Minutes	Guidance Director / Guidance Counselor/ Clerk	P20.00	N/A
		Authentication of Certificate of Good Moral Character	Original Copy of Certificate of Good Moral Character	15 Minutes	Guidance Director / Guidance Counselor/ Clerk	P10.00	N/A

2. RIASEC	Undergraduate	Enrolment / Admission	2 Photocopy of the	30 Minutes	Guidance	N/A	RIASEC Form
Examination /	(shifters,		Latest Report of		Director,		
Career Testing	returnees,		Grades		Guidance		
and	transferees)		(ROG)/Evaluation of		Counselor		
Counseling			Grades				
	Graduate (Prof.	Enrolment / Admission	Diploma/ Transcript of	30 Minutes	Guidance	N/A	RIASEC Form
	Ed. Unit takers)		Record (TOR)		Director,		
					Guidance		
					Counselor		

Step	What to do?	Attending Staff	Where to go?
	ISSUANCE OF CERTIFIC	ATE OF GOOD MORAL CHARA	ACTER
1	Present the requirements and get the stab	Clerk	Guidance and Counseling Center, OSA Bldg.
2	Pay P20.00/P10.00	Cashier	Cashiering Office, Admin Bldg.
3	Present the receipt	Clerk	Guidance and Counseling Center, OSA Bldg.
Note: For th	ose who will transfer only		
4	Answer the Exit Counseling / Interview Form	Clerk	Guidance and Counseling Center, OSA Bldg.
5	Have an Exit Counseling Session	Guidance Director/ Guidance Counselor	Guidance and Counseling Center, OSA Bldg.
END	•	,	· -

1	Present the requirements	Guidance Counselor/Clerk	Guidance and Counseling Center,
	1		OSA Bldg.
2	Take the RIASEC Exam	Guidance Counselor/Clerk	Guidance and Counseling Center, OSA Bldg.
3	Have a Career Counseling Session	Guidance Director/ Guidance Counselor	Guidance and Counseling Center, OSA Bldg.

REGISTRATION OFFICE

ISSUANCE OF CERTIFICATE OF REGISTRATION

Schedule of Availability:

Tuesday – Friday

7:00 am – 6:00 pm with noon break (12:00noon – 1:00pm)

*No noon break during enrollment period.

Who may avail of the service:

1. Students who are officially enrolled in the University.

What are the requirements:

- 1. Student's Tuition Fee Official Receipt (OR)
- 2. Student's Identification Card

Duration:

1 minute

How to avail of the service:

Step	Client	Service Provider	Duration of Activity	Person in Charge	Fee	Form
1	Present the OR and ID	Search and Print COR in the Enrollment System	45 seconds	ORA Clerk		
2	Wait for the processing to be completed	Cancel OR and validate Student's ID for the current semester	10 seconds	ORA Clerk		
3	Receive the COR	Release the duly signed Certificate of Registration and ID to the student	5 seconds	ORA Clerk		

^{*}The payment slip and assessed payment form are free of charge
** The 1 minute and 15 seconds processing time is for one client being served at one time only.

IN CASE OF REPRINT OF CERTIFICATE OF REGISTRATION

How to avail of the service:

Step	Client	Service Provider	Duration of Activity	Person in Charge	Fee	Form
1	Present the current tuition fee official receipt and ID	Review the OR and ID, Issue Payment slip, and Advise student to go to Cashier	1 minute	ORA Clerk/ Cashier		Payment slip form
2	Pay to the Cashier	Process payment and issue Official Receipt	1 minute	Cashier	P20.00/ copy	Assessed payment form
3	Present the OR and wait for the request to be processed	Search and Print COR in the Enrollment System	1 minute	ORA Clerk		
4	Receive the COR	Cancel OR and Release the duly signed Certificate of Registration to student	5 seconds	ORA Clerk		

^{*}The payment slip and assessed payment form are free of charge
** The 3 minutes and 5 seconds processing time is for one client being served at one time only.

ISSUANCE OF FIRST COPY OF REPORT OF GRADES (ROG)

Schedule of Availability:

Tuesday – Friday
7:00 am – 6:00 pm with noon break (12:00noon – 1:00pm)

Who may avail of the service: 1. The Dean of each Colleges

Duration:

2 days

How to avail of the service:

Step	Client	Service Provider	Duration of Activity	Person in Charge	Fee	Form
1	All faculty of each colleges are advised to post grades before the deadline period	Bulk Printing of Report of Grades	2 days	ORA Clerks	Free of charge	
2	The Dean receives all the Report of Grades of the students under to his/her college and signs the ORA Logbook	Release the Report of Grades to Dean of each colleges		ORA Clerks		

IN CASE OF REPRINT OF REPORT OF GRADES (ROG)

How to avail of the service:

Step	Client	Service Provider	Duration of	Person in	Fee	Form
			Activity	Charge		
1	Request for Reprint of ROG	Issue Payment slip and advise student to go to				Payment
1	Request for Reprint of ROO	Cashier	1 minute	ORA Clerk	P 20.00	Slip
						Assessed
2	Pay to the Cashier	Process payment and issue Official Receipt	1 minute	Cashier	P20.00	payment
2	•					form
2	Present the OR and wait for the	Contact District POC in the Feedback Contact	1	OD A CL. I		
3	request to be processed	Search and Print ROG in the Enrollment System	1 minute	ORA Clerk		
4	Receive the Report of Grades	Cancel OR and Release the Report of Grades	5 seconds	ORA Clerk		

ISSUANCE OF CERTIFICATE OF TRANSFER CREDENTIALS (CTC)

Schedule of Availability:

Tuesday – Friday

7:00 am – 6:00 pm with noon break (12:00noon – 1:00pm)

Who may avail of the service:

1. Bonafide TSU Students

What are the requirements:

- 1. ID
- 2. Clearance
- 3. Documentary Stamp
- 4. Official Receipt
- 5. Form 137-A/ OTR

Duration:

1. 30 minutes

How to avail of the service:

	o avail of the service.	[a	5	- ·	T	
Step	Client	Service Provider	Duration of	Person in	Fee	Form
			Activity	Charge		
1	Present ID, Form 137- A/OTR, Documentary Stamp	Review all the Documents Presented	5 minutes	In charge of request section		
2	Accomplish the Request Form	Receive and review the Request form	5 minutes	In charge of request section		TSU Form R-5
3	Wait to be called by the In- charge of Request	Issue Payment slip and advise student to go to Assessment and Billing office for assessed payment form	5 minutes	In charge of request section/ABO Clerk	P 50.00 + P 50/page OTR attachment	Payment Slip/ Assessed payment form
4.	Pay to the Cashier	Process payment and issue Official Receipt	5 minutes	Cashier	P 50.00 + Attachment	Assessed payment form
5	Present the OR and wait for the request to be processed	Process the Certificate of Transfer Credentials	9 minutes	In charge of request Section/ In charge of records		
6	Receive the CTC	Record the CTC on the logbook/Cancel OR and Release the Certificate of Transfer Credentials	1 minute	In charge of request		

ISSUANCE OF DIPLOMA

Schedule of Availability:

Tuesday – Friday

7:00 am – 6:00 pm with noon break (12:00noon – 1:00pm)

Who may avail of the service:

1. Bonafide TSU Students (Graduated of a particular Academic Year)

What are the requirements:

- 1. ID
- 2. Clearance
- 3. Documentary Stamp
- 4. Memorandum of Agreement/ Distribution Letter (for CCS graduates and Graduate Studies only)

Duration:

1. 30 minutes

How to avail of the service:

Step	Client	Service Provider	Duration of Activity	Person in Charge	Fee	Form
1	Present the needed requirements	Receive and review all the requirements presented by the Client	5 minutes	Request Section/In charge of Records		
2	Wait for the processing to be completed	Process the request and photocopy the Diploma for filing	20 minutes	Request Section/In charge of Records		
3	Sign in ORA Diploma Logbook	Release the Diploma	5 minutes	Request Section		

END OF TRANSACTION

Requirements: Notarized Affidavit of Loss

Duration: 2 weeks processing

Fee: P 200.00

^{*} Issuance of Diploma is free of charge. It is already included in the Graduation fee.

^{*}May issue Second Copy of Diploma

ISSUANCE OF CERTIFICATE OF AUTHENTICATION AND VERIFICATION (CAV)

Schedule of Availability:

Tuesday – Friday

7:00 am – 6:00 pm with noon break (12:00noon – 1:00pm)

Who may avail of the service:

1. Bonafide TSU Students

What are the requirements:

- 1. Original and Photocopy of Transcript of Records
- 2. Original and Photocopy of Diploma
- 3. Official Receipt

Duration:

1. 30 minutes

How to avail of the service:

Step	Client	Service Provider	Duration of Activity	Person in Charge	Fee	Form
	For Graduates: Present the Original and Photocopy of OTR and Diploma	Review all the Documents Presented	5 minutes	In charge of request section		
1.	For Undergraduates: Present the Original and Photocopy of OTR and Certification	Review all the Documents Presented	5 minutes	In charge of request section		
2	Wait for the payment slip	Issue Payment slip and advise student to go to Assessment and Billing office for Assessed payment form	5 minutes	In charge of request section/ABO Clerk	P 50.00 + P20/page attachment	Payment Slip/ Assessed payment form
3	Pay to the Cashier	Process payment and issue Official Receipt	5 minutes	Cashier	P 50.00 + Attachment	Assessed payment form
4	Present the OR and wait for the request to be processed	Process the Certificate of Authentication and Verification	8 minutes	In charge of request Section/ In charge of records		
5	Receive the CAV	Record the CAV on the Logbook/Cancel OR and Release the Certificate of Authentication and Verification	2 minutes	In charge of request		

ISSUANCE OF OFFICIAL TRANSCRIPT OF RECORDS (GRADUATES)

Schedule of Availability:

Tuesday – Friday

7:00 am – 6:00 pm with noon break (12:00noon – 1:00pm)

Who may avail of the service:

1. TSU Graduates

What are the requirements:

- 1. ID
- 2. Student Clearance
- 3. Memorandum of Agreement (for CCS graduates only)

Duration:

1. 30 minutes

How to avail of the service:

Step	Client	Service Provider	Duration of Activity	Person in Charge	Fee	Form
1	Present the needed requirements	Receive and Review all the Requirements presented by the Client	5 minutes	In charge of request		
2	Accomplish the request form	Receive the request form, Issue payment slip, and Advise client to go to Assessment and Billing office for assessed form	5 minutes	In charge of request/ ABO Clerk	For First Issuance: Free of Charge For Succeeding Issuance: P 50/page + P 20/page attachment	Assessed form
3	Pay to the Cashier	Process payment and Issue Official Receipt	5 minutes	Cashier	P50/page + P20/page attachment	Assessed payment form
4	Present the OR and wait for the request to be processed	Process the OTR	10 minutes	University Registrar/ In charge of request/ In charge of records		
5	Sign in ORA OTR Logbook (for first issuance only)	Record the OTR in the Logbook/ Cancel OR. Release the OTR	5 minutes	In charge of records/ In charge of request		

^{*} The First Copy of OTR is free of charge. It is already included in the Graduation Fee.

ISSUANCE OF OFFICIAL TRANSCRIPT OF RECORDS (UNDERGRADUATE)

Schedule of Availability:

Tuesday – Friday

7:00 am – 6:00 pm with noon break (12:00noon – 1:00pm)

Who may avail of the service:

1. TSU Undergraduates

What are the requirements:

- 1. ID
- 2. Student Clearance
- 3. Form 137-A/ OTR (for transferees)
- 4. Official Receipt
- 5. Authorization Letter (if needed)

Duration:

1. 30 minutes

How to avail of the service:

Step	Client	Service Provider	Duration of Activity	Person in Charge	Fee	Form
1	Present the needed requirements	Receive and Review all the Requirements presented by the Client	5 minutes	In charge of request		
2	Accomplish the request form	Receive the request form, Issue payment slip, and Advice client to go to Assessment and Billing office for assessed form	5 minutes	In charge of request/ ABO Clerk		
3	Pay to the Cashier	Process payment and issue Official Receipt	5 minutes	Cashier	P50/page+P20/page attachment	Assessed payment form
4	Present the OR and wait for the request to be processed	Process the OTR	10 minutes	University Registrar In charge of request/ In charge of records		
5	Receive the OTR	Record the OTR in the Logbook/ Cancel OR. Release the OTR	5 minutes	In charge of request		

CHECKS AND VERIFY PREPARED OTR AND CERTIFICATION

Schedule of Availability:

Tuesday – Friday

7:00 am – 6:00 pm with noon break (12:00noon – 1:00pm)

Who may avail of the service:

1. Bonafide TSU Students

What are the requirements:

1. Draft copy of the OTR

2. Evaluation Form

3. Student's Permanent Record

Duration:

for graduates: 30 minutes
 for undergraduates: 15 minutes

How to avail of the service:

Step	Client	Service Provider	Duration of Activity	Person in Charge	Fee	Form
1		Review and Verify the grades of the students in the draft copy	For graduates: 15 minutes For undergraduates: 15 minutes	In charge of records		TSU Form R-1
2		Final Printing of the OTR and Certification	10 minutes	In charge of request		TSU Form R-1
3		OTR and Certification for Signature and Dry seal	10 minutes	University Registrar In charge of request In charge of records		TSU Form R-1
4		Record the OTR/Certification in the Logbook/ Cancel OR. Release the OTR /Certification	5 minutes	In charge of request		

ADDING SUBJECT/S TRANSACTION

Schedule of Availability:

The date on Adding Subject/s is based from the Academic Calendar Tuesday – Friday 7:00 am – 6:00 pm with noon break (12:00noon – 1:00pm)

Who may avail of the service:

1. Bonafide TSU Students

What are the requirements:

- 1. Accomplished Adding Form
- 2. Certificate of Registration
- 3. Approved Request to Overload form (for graduating students only)

Duration:

1. 20 minutes

How to avail of the service:

Step	Client	Service Provider	Duration of Activity	Person in Charge	Fee	Form
1	Accomplish the Adding form and Request to overload form (if needed)	Receive and Evaluate the Adding form and Request to overload form (if needed)	5 minutes	In charge of Adding section		TSU Form R-4
2	Wait for the processing to be completed	Process the Adding Form. Issue Assessed payment form. Advise the client to pay in the Cashier	5 minutes	In charge of Adding section		TSU Form R-4
3	Pay to the Cashier	Process payment and issue Official Receipt	5 minutes	Cashier	P40 revision fee + total units added	Assessed payment form
4	Present the OR to the In charge of Adding section	Search and Print the Student Actual Load (COR) in the Enrollment System	3 minutes	In charge of Adding section		
5	Receive the COR	Cancel OR. Release the Student Actual Load (COR)	2 minutes	In charge of Adding section		

^{*}The Adding Fee is subject to the total no. of units added by the students and fees templates.

CHANGING SUBJECT/S TRANSACTION

Schedule of Availability:

The date on Changing Subject/s is based from the Academic Calendar Tuesday – Friday 7:00 am – 6:00 pm with noon break (12:00noon – 1:00pm)

Who may avail of the service:

1. Bonafide TSU Students

What are the requirements:

- 1. Accomplished Changing Form
- 2. Certificate of Registration
- 3. Approved Request to change subject form (if needed)

Duration:

1. 20 minutes

How to avail of the service:

Step	Client	Service Provider	Duration of Activity	Person in Charge	Fee	Form
1	Accomplish the Changing form and Request to Change Subject form (if needed)	Receive and Evaluate the Changing form and Request to Change Subject form (if needed)	5 minutes	In charge of Changing Subject section		TSU Form R-4
2	Wait for the processing to be completed	Process the Changing Form. Issue Assessed payment form. Advise the client to pay in the Cashier	5 minutes	In charge of Changing Subject section		TSU Form R-4
3	Pay to the Cashier	Process payment and issue Official Receipt	5 minutes	Cashier	P40 revision fee	Assessed payment form
4	Present the OR to the In charge of Changing Subject section	Search and Print the Student Actual Load (COR) In the Enrollment System	3 minutes	In charge of Changing Subject section		
5	Receive the COR	Cancel OR. Release the Student Actual Load (COR)	2 minutes	In charge of Changing Subject section		

DROPPING SUBJECT/S TRANSACTION

Schedule of Availability:

The date on Dropping Subject/s is based from the Academic Calendar Tuesday – Friday 7:00 am – 6:00 pm with noon break (12:00noon – 1:00pm)

Who may avail of the service:

1. Bonafide TSU Students

What are the requirements:

- Accomplished Dropping Form
 Certificate of Registration

Duration:

1. 10 minutes

How to avail of the service:

Step	Client	Service Provider	Duration of Activity	Person in Charge	Fee	Form
1	Accomplish the Dropping form	Receive and Evaluate the Dropping Form	2 minutes	In charge of Dropping Subject section		TSU Form R-4
2	Wait for the processing to be completed	Process the Dropping Form. Issue Assessed payment form. Advise the client to pay in the Cashier	2 minutes	In charge of Dropping Subject section		TSU Form R-4
3	Pay to the Cashier	Process payment and issue Official Receipt	2 minutes	Cashier	P40 revision fee	Assessed payment form
4	Present the OR to the In charge of Dropping Subject section	Search and Print the Student Actual Load (COR) In the Enrollment System	2 minutes	In charge of Dropping Subject section		
5	Receive the COR	Cancel OR. Release the Student Actual Load (COR)	2 minutes	In charge of Dropping Subject section		

MANAGES THE FILLING AND MAINTENANCE OF STUDENT RECORDS

Schedule of Availability:

Tuesday – Friday

7:00 am – 6:00 pm with noon break (12:00noon – 1:00pm)

Who may avail of the service:

1. Bonafide TSU Students

What are the requirements:

- 1. F 137-A
- 2. Transcript of Records3. Good Moral Character
- 4. ID Picture
- 5. Application for enrolment
- 6. NSO Birth certificate
- 7. Medical Certificate

Duration:

1. Perpetual

Step	Service provider	Duration
1	Prepare the Individual envelope of the students for	Perpetual
1	safe keeping	
2	Arrange the individual records of Students	Perpetual
2	alphabetically	
2	Keeping and safeguarding of	Perpetual
3	Students records	

ISSUANCE OF CERTIFICATE (Evaluation, Employment, Ranking, Records and other purposes)

Schedule of Availability:

Tuesday – Friday

7:00 am – 6:00 pm with noon break (12:00noon – 1:00pm)

Who may avail of the service:

1. Bonafide TSU Students and TSU Graduates

What are the requirements:

- ID
- Clearance
- Documentary Stamp
- Official Receipt

Duration:

2. 30 minutes

How to avail of the service:

Step	Client	Service Provider	Duration of	Person in	Fee	Form
гор			Activity	Charge		
1	Present ID, Form 137- A/OTR, Documentary Stamp	Review all the documents presented	5 minutes	In charge of request section		
2	Accomplish the Request Form	Receive and review the Request form	5 minutes	In charge of request section		TSU Form R-5
3	Wait to be called by the in charge of request	Issue Payment slip and advise student to go to Assessment and Billing office for Assessed payment form	5 minutes	In charge of request section/ABO Clerk	P20.00/ page	Payment Slip/ Assessed payment form
4.	Pay to the Cashier	Process payment and issue Official Receipt	5 minutes	Cashier	P20.00/ page	Assessed payment form
5	Present the OR and wait for the request to be processed	Process the Certificate of Transfer credentials	9 minutes	In charge of request Section/ In charge of records		
6	Receive the CTC	Record the CTC on the logbook/Cancel OR and Release the Certificate of Transfer Credentials	1 minute	In charge of request		

TESTING OFFICE

GENERAL APPLICATION FOR ADMISSION TEST AND PSYCHOLOGICAL TEST

Schedule of Availability of Services:

Tuesday to Friday

7:00 a.m. – 6:00 p.m. (NO NOON BREAK)

WHO MAY AVAIL OF TESTING SERVICES

Admission Test

- 1. Incoming college freshman students from public and private secondary schools duly recognized by the government.
- 2. Eligible students who passed the Philippine Educational Placement Test (PEPT) and other similar qualifying test programs prescribed by the Department of Education.
- 3. Freshman foreign students coming from public and private secondary schools duly recognized by the Philippine government.
- 4. Graduate of any four or five year degree courses applying for Bachelor of Laws Program of the University.

Psychological Test/Assessment

- 5. Professional Education Units applicants.
- 6. Students of the University enrolled in the undergraduate and post graduate programs.
- 7. Teaching and non-teaching personnel of the University.
- 8. Private and other government agencies.

WHAT ARE THE REQUIREMENTS

ADMISSION TEST

1. Incoming College Freshman Students

- 1.1 Photocopy of Form 138 (Report Card)
- 1.2 Photocopy of Certificate of Good Moral Character
- 1.3 Photocopy of Authenticated (NSO) Birth Certificate
- 1.4 2 pcs. 2"x2" photo which should have been taken within the last six months
- 1.5 Official receipt of non-refundable testing fee amounting to Php 300.00 (to be paid at the TSU Cashiering Office).
- 1.6 Accomplished Application Form for College Admission Test (TSUCAT FORM 01 Revised 07-18-2012)
- 1.7 Photocopy of National Career Assessment Examination (NCAE) result, if available

*Applicants eligible for admission to college must meet the following additional requirements:

- a. Must not have taken any college subject/s prior to or for the semester or academic year for which the TSU College Admission Test is to be taken.
- b. Students enrolled in vocational courses or those not leading to a degree program can apply for the TSU College Admission Test.

2. Incoming College Freshman Students who qualified the PEPT and other similar qualifying test.

- 2.1 Photocopy of PEPT Result
- 2.2 Photocopy of Certificate of Good Moral Character
- 2.3 Photocopy of Authenticated (NSO) Birth Certificate
- 2.4 2 pcs. 2"x2" photo which should have been taken within the last six months
- 2.5 Official receipt of non-refundable testing fee amounting to Php300.00 (to be paid at the TSU Cashiering Office).
- 2.6 Accomplished Application Form for College Admission Test (TSUCAT FORM 01 Revised 07-02-2013)

3. Incoming Foreign Freshman Students

- 3.1 Photocopy of Passport
- 3.2 2 pcs. 2"x2" photo which should have been taken within the last six months
- 3.3 Official receipt of non-refundable testing fee amounting to US \$25 (to be paid at the TSU Cashiering Office).
- 3.4 Accomplished Application Form for College Admission Test (TSUCAT FORM 01 Revised 07-02-2013)

4. Incoming Students for Bachelor of Laws

- * (Present the Original and submit the photocopy)
- 4.1 Photocopy of Official Transcript of Records (of the earned degree).
- 4.2 Photocopy of Good Moral Character (from School/College/University graduated)
- 4.3 Photocopy of Authenticated (NSO) Birth Certificate
- 4.4 Photocopy of Authenticated (NSO) Marriage Certificate for female married students.
- 4.5 2 pcs. 2"x2" photo which should have been taken within the last six months
- 4.6 Official Receipt of Testing Fee amounting to Php 1,000.00 (to be paid at the TSU-Cashiering Office.
- .7 Accomplished Application Form for Law Admission Test (TSULAT FORM 01 Revised 06-08-2011)

PSYCHOLOGICAL TEST/ ASSESSMENT

• Professional Education Units Applicant

- Referral note of the Dean to administer psychological test.
- Accomplished Request for Psychological Test.
- Official Receipt of Testing Fee amounting to Php 300.00 (to be paid at the TSU-Cashiering Office

6. Students of the University

- Request for Administration of Psychological Test
- Accomplished Request for Psychological Test.
- Official Receipt of Testing Fee amounting to Php 45.00 (to be paid at the TSU-Cashiering Office or to be included on the Student Fees)

7. Teaching and Non-Teaching Personnel of the University

- Request Letter from the Administration/Human Resource Management
- Photocopy of Authenticated (NSO) Birth Certificate
- 2 pcs. 2"x2" photo which should have been taken within the last six months
- Accomplished Application Form for Psychological Test (UTC APP Form No.004)

8. Private and other government agencies

- Referral Slip of the requesting agency
- Photocopy of Authenticated (NSO) Birth Certificate
- 1 pc. 2"x2" photo which should have been taken within the last six months
- Official Receipt of Testing Fee amounting to Php 300.00 (to be paid at the TSU-Cashiering Office.
- Accomplished Form for Request for Psychological Test

FILING OF APPLICATION

COLLEGE ADMISSION TEST -SEPTEMBER TO FEBRUARY

LAW ADMISSION TEST -MAY

PSYCHOLOGICAL TEST/ASSESSMENT -JANUARY TO DECEMBER

Step	Applicant/Client	Activity	Duration of Activity (Under Normal Circumstances)	Person in Charge	Fee	Form
1	Ask for Admission Test Requirements	Give copy of the requirements, provide clarifications if necessary	2 minutes	Testing Staff		-Printed copy of Admission Test Requirements -Admission Requirements are available at the TSU Official Website (http://www.tsu.edu.ph)
2	a. Let the testing staffs check if the applicant is qualified to take the test with his/her complete requirements.b. Get application form for admission test.	Screen the applicant's requirements to assess if he/she is qualified to take the test. Once the applicant is qualified, the applicant will be given application form for admission test with the assessed admission test fee.	3 minutes	Testing Staff		Forms may be downloaded from TSU Website (http://www.tsu.edu.ph/TestingCenter.aspx#) TSUCAT FORM 01 (Revised 07-18-2012) TSULAT FORM 01 (Revised 06-08-2011)
3	Proceed to Collecting Office to pay for the Testing Fee (Window 5-12)	Present applicant form for college admission test with payor ID#. Process the payment and issue Official Receipt (O.R.)	2 minutes	Cashiering Staff	CAT -P300 Foreign - US \$ 25 LAT -P1,000 Psych. Test - P300	
4	Present O.R. together with the Accomplished Application Form and complete requirements.	Check if the application form is properly accomplished. Process the application and give the applicant his/her official receipt and Test Permit that includes the schedule of test and reminders. END OF TRANSA	3 minutes	Testing Staff		

ACCOUNTING UNIT

Frontline Service B1: Issuance of Certificate of Remittance (GSIS, PhilHealth, HDMF, etc.)

Frontline Service B2: Issuance of Certificate of Tax Withheld (BIR)

STEP	APPLICANT/CLIENT	ACTIVITY	DURATION OF ACTIVITY (Under normal circumstances)	PERSON INCHARGE	FEE	FORM
1.	Proceed to the accounting office and make a verbal request for a certification. (Request can also be made through phone calls at 982-0295).	Retrieval of pertinent data from the computer and drafting of the certification.	15 minutes	Accounting clerk	None	None
2.	Secure certification from the signing authority (Accountant).	Validation of contents of certification, signing and issuance of the certification.	5 minutes	Accountant	None	None
		End of transaction				

STEP	APPLICANT/CLIENT	ACTIVITY	DURATION OF ACTIVITY (Under normal circumstances)	PERSON INCHARGE	FEE	FORM
1.	Proceed to the accounting office and make a verbal request for a certification. (Request can also be made through phone calls at 982-0295).	Retrieval of pertinent data from the computer and drafting of the certification.	15 minutes	Accounting	None	None
2.	Secure certification from the signing authority (Accountant).	Signing and issuance of the certification.	30 Seconds	Accountant	None	None
		End of transaction				

AUXILIARY SERVICE OFFICE

RENTAL OF SPACE AND FACILITIES

Tuesday — Friday 7.10am- 12.00nn/ 1.00pm-5.45pm

Who may avail?

Requirements:

- 1. Letter of intent, proposal letter
- 2. Cash payment

	CLIENT	ACTIVITY	DURATION OF PROCESS	Person-in charge	FEES	FORMS
STEP 1	Fill up request form for rental.	Reviews letter/ documents presented, issues permit form	10 minutes	Auxiliary personnel	Depends on Rental fee	Letter of Intent
STEP 2	Assess Bill	Issues permit form and process assessment	3 minutes	Auxiliary personnel	Depends on the office space, facilities rented	Permit form (with assessment)
STEP 3	Pay to the Cashier and present Official receipt	Verifies OR and accomplished form for payment; signs for approval	10 minutes	Cashiering; Auxiliary personnel, Director		Official Receipt Permit form
STEP 4	Distribute permit form	Designate personnel in charge of facilities	2 minutes	Security, Gen. Service		Permit form

UNIVERSITY HOTEL

ROOM RESERVATION (WALK-IN) 24/7 operations

Who may avail?

REQUIREMENTS:

Cash Payment/ Checks for Government Agencies

STEPS	CLIENT	ACTIVITY	DURATION	PERSON IN-		FORMS
				CHARGE		
STEP 1	Approach the front desk agent to inquire for room rates and availability	Welcoming the guest/ Stating the name of the hotel/ Saying the time of the day/ Saying your name (FDA) to the guest/ Asking the guest for how can you be of help.	2-3 minutes	Front Desk Agent	SGL DLX- 1,200php DBL DLX- 1,400php TRPL DBX- 1,700php QUAD DLX- 2,200php	
STEP 2	Fill-up the reservation form at the front desk.	Reviews the accomplished reservation form and the identification card presented by the guest.	1-2 minutes	Front Desk Agent	SUITE ROOM- 3,500php FUNCTION ROOM - 6,000php	Reservation Form Identification Card
STEP 3	Ask for the assigned room number and wait for the room key	Presenting the type of room/room number and keys to the guest and ask for Housekeeping Assistance.	1-2 minutes	Front Desk Agent Housekeeping Personnel	- 1,000php (For every succeeding hour)	
STEP 4	The Housekeeping personnel shall assists the guests to his/her asssigned room.	FDA will endorse all the needed information to the Housekeeping Personnel as he/she assist the guest on their assigned room/s.	3 minutes	Front Desk Agent Housekeeping Personnel	Roof Top - 5,000php - 1,000php (For every succeeding hour)	

ROOM RESERVATION (PHONE/ ON-LINE) 24/7 operations

Who may avail?

REQUIREMENTS: Valid Identification Card

Cash Payment/ Checks for Government Agencies

STEPS	CLIENT	ACTIVITY	DURATION	PERSON IN- CHARGE		FORMS
STEP 1	Inquire about rooms availability and rates through the official e-mail of TSU Hotel (tsuhotel@yahoo.com) and/or through telephone call (045)- 491-0603.	Answering queries received through e-mails and/or phonecalls. Sell the rooms and function/banquet spaces, if needed do up-selling.	2-3 minutes	Front Desk Agent	GUESTROOMS SGL DLX- 1,200php DBL DLX- 1,400php TRPL DBX- 1,700php QUAD DLX- 2,200php SUITE ROOM- 3,500php	Hotel Tariff Sheet
STEP 2	Make a reservation deposit to the account of the hotel.	Check official TSU hotel account if deposit has been made if yes, check rooms availability for possible blockings.	2 minutes	Front Desk Agent	FUNCTION ROOM - 6,000php - 1,000php (For every succeeding hour)	Deposit Slip
STEP 3	Send a scanned copy of the deposit slip for reservation.	Block the room and date preferred by the client/guest	1 minute		ROOF TOP - 5,000php	Deposit Slip
STEP 4	Ask for the confirmation of reservation based from room preference and requested date.	Confirm to the guest the details of their reservation and ask if the guest would want to make special request so proper endorsements, coordinations can be made.	3 minutes	Front Desk Agent	- 1,000php (For every succeeding hour)	
STEP 5	Present the original copy of the deposit slip and a valid identification card to the front desk agent and fill-up the reservation form.	Welcome the guest. Ask for the copy of the deposit slip and a valid identification card. Ask the guest to fill up reservation form.	1-2 minutes	Front Desk Agent		Reservation Form

	The front desk staff shall inform the client/guest as to	Assign a room. Issue a room key.	1-2 minutes	Front Desk Agent
	his/her assigned room and will	kcy.	1-2 minutes	Housekeeping
STEP 6	endorse the room key to the			Personnel
	housekeeping personnel for rooming.			
	The housekeeping personnel	Escort the guest to his/her		
	shall escort the client/guest to	assigned room. Explain the	3 minutes	Housekeeping
	his/her assigned room and will	'guestroom familiarization		Personnel
STEP 7	explain the 'guestroom	checklist'.		
	familiarization checklist'	Bid farewell.		
	before leaving the guest to			
	their assigned room.			

LAUNDRY SERVICES

24/7 operations

Who may avail? Resident guest/s of the hotel

REQUIREMENTS: Cash Payment

STEPS	FEES	FORMS	PROCESSING TIME	PERSON IN-CHARGE
1. Guest shall fill up the Laundry Request Form and shall request for pick-up either through the Housekeeping or through the Front Desk.	WASH-DRY-FOLD - 35Php/kilo - Minimum of 5kg (30Php) - Below 5kg (35php)	LAUNDRY SERVICE REQUEST FORM	1-2 minutes	Housekeeping Personnel
2. Upon pick-up of the laundry items, the attending staff will check items on the list in front of the guest if he is around. If the guest is not around, the checking shall be done in the presence of a floor guard, a room boy or a supervisor who will serve as witness to any noted damage.	WASH-DRY-PRESS - without hanger (60php) - with hanger (70php)	LAUNDRY SERVICE REQUEST FORM		Housekeeping Personnel
3. After making sure that the guest count tallies with the hotel count, the housekeeping personnel will weigh the soiled guest laundry and will write their name and sign on the laundry service request form for control and monitoring purposes.	PRESS ONLY -without hanger (40php) - with hanger (50php)	LAUNDRY SERVICE REQUEST FORM	1-2 minutes	Housekeeping Personnel
4. The FDA will do the calculations on how much the guest will be paying and recheck the form if it was properly filled- up by the guest and the housekeeping personnel then, FDA will write control numbers on the forms.		LAUNDRY SERVICE REQUEST FORM	2-3 minutes	Front Desk Agent
5. Then, the FDA will rewrite all the needed information of the guest in the Guest Laundry Summary for records purposes wherein the first copy will be given to the guest and the second one will be attached to the hamper.		LAUNDRY SERVICE REQUEST FORM GUEST LAUNDRY SUMMARY	2-3 minutes	Front Desk Agent

6. Housekeeping Personnel will take the guest laundry in the Laundry Area.		1 minute	Housekeeping Personnel
7. The laundry attendant will count and double check the items against the Laundry Service Request Form.	LAUNDRY SERVICE REQUEST FORM	5 minutes	Laundry Attendant
8. Sort and classify the guest laundry, then place the appropriate load in the washing machine.		2-2.5 hours/guest (depending on the weight/type of the items.	Laundry Attendant
9. The washer should hand-wash with care the items sent for hand-washing.		15-30 minutes (depending on the weight/type of the items.	Laundry Attendant
10. Once finished, if the item needs no further processing, it shall be folded and placed on its appropriate clean hampers for pick-up of the guest.		10-15 minutes	Laundry Attendant
11. The Front Desk Agent/ Housekeeping Personnel will double check whether the processed laundry items of the guest/s are paid. If paid, then it is ok already for releasing.	LAUNDRY SERVICE REQUEST FORM	2-3 minutes	Front Desk Agent/ Housekeeping Personnel

BUSINESS CENTER

SCHEDULE OF AVAILABILITY OF SERVICE

BUSINESS CENTER (Gen. Merchandise)

7:00am to 12:00nn (NO NOON BREAK) 12:00nn to 6:00pm

REL	EASING OF UNIFORMS STEPS	FEES	FORMS	PROCESSING TIME	PERSON IN- CHARGE
1. 2.	Present the OR Check the Uniform Released	FREE OF CHARGE	TSU Official Receipt	1 minute 1 minute	Business Center Clerk

REL	RELEASING OF BOOKS						
	STEPS	FEES	FORMS	PROCESSING TIME	PERSON IN- CHARGE		
1.	Present the OR			30 seconds			
2.	Verify the book released	FREE OF CHARGE	TSU Official Receipt	45 seconds	Business Center Clerk		
3.	Receive the OR			45 seconds			

MEI	MERCHANDISE VARIOUS ITEMS						
	STEPS	FEES	FORMS	PROCESSING TIME	PERSON IN- CHARGE		
1. 2. 3.	Ask for the various item to purchase Pay the amount of the item Receive the item as merchandise	*Price/Fee Depends on the purchase item	TSU Official Receipt	45 seconds 45 seconds 30 seconds	Business Center Clerk		

ASSESSMENT – transact on the enrollment system for the items that requires an assessment slip						
STEPS	FEES	FORMS	PROCESSING TIME	PERSON IN- CHARGE		
Present the assessment slip and OR Verify the purchase item Receive the item and OR	Free of Charge	TSU Official Receipt	45 seconds 45 seconds 30 seconds	Business Center Clerk		
)	STEPS resent the assessment slip and OR reify the purchase item	STEPS FEES resent the assessment slip and OR rerify the purchase item Free of Charge	STEPS FORMS resent the assessment slip and OR rerify the purchase item Free of Charge TSU Official Receipt	STEPS FORMS PROCESSING TIME resent the assessment slip and OR rerify the purchase item Free of Charge TSU Official Receipt 45 seconds		

SCHEDULE OF AVAILABITY OF SERVICE PRINTSHOP

7:00am to 12:00nn (NO NOON BREAK) 12:00 to 6:00pm FOR TEACHING AND NON-TEACHING PERSONNEL

TARPAULIN/HEAT TRANSFER				
STEPS	FEES	FORMS	PROCESSING TIME	PERSON IN- CHARGE
Present the soft copy of the lay-out for tarpaulin / sticker and heat transfer to be printed.				
2. Wait for the job order slip to be filled up by the print shop personnel.				
3. For OUTSIDE CLIENTS/CASH CUSTOMERS a. Proceed to window 1 (Gen. Mdse.) And give the job order for assessment.	Tarpaulin P15.00 / P18.00 per ft. T-shirt printing only white P80.00 T-shirt printing white P180.00	Job order slip	Depending on sizes and volume of the specific job. Products can be claim	General Merchandize Personnel
b. Pay the total amount at the cashier.	Button pins P20.00 per piece Mugs P90.00 per piece		upon the given deadline.	
For charged customers (Offices and				
Colleges) We require the following:				
a. Communication letter from the Offices /Colleges where the ordered products will be charged.	Charge to designated Office / college.			
 b. Complete the signatories indicated in the job order slip. 4. For OUTSIDE CLIENTS / CASH CUSTOMERS, 	To be filled up by the Office Representative.			

Surrender the job order slip and present the official receipt. For charged customers, surrender the job order slip with the communication letter.		
NOTE: complete STEPS 1-4 before claiming the ordered products on the given deadline.		

SCHEDULE OF AVAILABITY OF SERVICE PRINTING PRESS

7:00am to 12:00nn (NO NOON BREAK) 12:00 to 6:00pm

FOR TEACHING AND NON-TEACHING PERSONNEL

PHO	PHOTOCOYING SERVICE									
	STEPS	STEPS FEES FORMS PROCESSING TIME		PERSON IN- CHARGE						
1. 2. 3. 4. 5.	Handing over of original documents Copying Sorting (If necessary) Stapling (If necessary) Turning over of original document and copies	minimum fee Php 1.00 Charge per college/office	Printing press long sheet (to be filled up by the office or college representative)	Depends on the volume and set up required for a specific job	Printing Press Staff					

DOC	DOCUMENTS PRINTING									
	STEPS	FEES	FORMS	PROCESSING TIME	PERSON IN- CHARGE					
1. 2. 3.	Handing over of soft copy (thru removable device; Flash drives or memory cards Printing Turning over of original document and copies	minimum fee Php 2.00 black & white Full color page Php 40.00 Charge per college/office	Printing press long sheet (to be filled up by the office or college representative)	Depends on the volume and set up required for a specific job	Printing Press Staff					

FOR STUDENTS AND OUTSIDE CLIENTS

PHC	PHOTOCOYING SERVICE										
STEPS		FEES	FORMS	PROCESSING TIME	PERSON IN- CHARGE						
1. 2. 3. 4. 5.	Handing over of original documents Copying/Printing Editing (If necessary) Sorting (If necessary) Stapling (If necessary) Turning over of original document	minimum fee Comp. print Php 2.00 b&w Full color page Php 40.00	Printing press long sheet (to be filled up by the or college representative)	Depends on the volume and set up required for a specific job	Printing Press Staff						
	and copies			*Payment and Remittance accomplished through the issued Official Receipt.							

SCHEDULE OF AVAILABILITY OF SERVICE ID PROCESSING BUSINESS CENTER

7:00am to 12:00nn (NO NOON BREAK) 12:00nn to 6:00pm

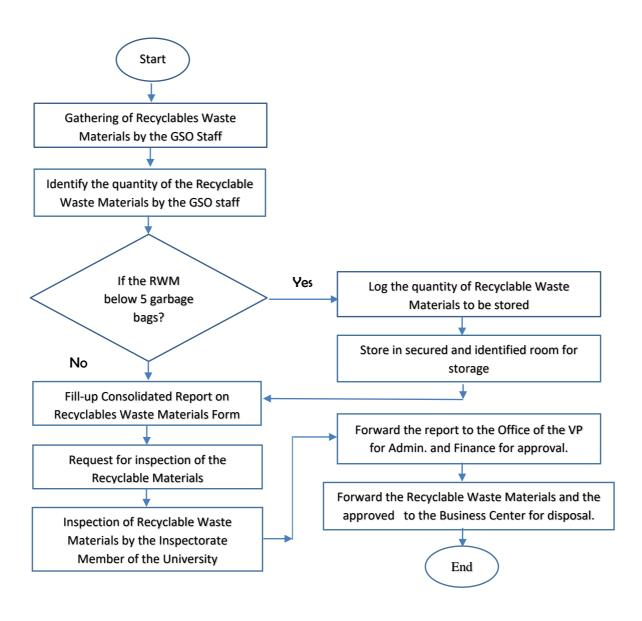
	STEPS	FEES	FORMS	PROCESSING TIME	PERSON IN- CHARGE
1. 2.	Present the OR State and check all needed information for the processing of ID	155.00	TSU Official Receipt	1 minute 5 minutes	In Charge of Processing of ID - CLERK
3.	Receives the ID(while verifying from scanner)			1 minute	

PRO	PROCESSING OF LOST ID									
	STEPS	FEES	FORMS	PROCESSING TIME	PERSON IN- CHARGE					
1. 2. 3.	Present the OR State and check all needed information for the processing of ID Receives the ID(while verifying from	255.00	TSU Official Receipt and Affidavit of Lost	1 minute 5 minutes	In Charge of Processing of ID - CLERK					
	scanner)									

	STEPS	FEES	FORMS	PROCESSING TIME	PERSON IN- CHARGE
1. 2.	Present the OR State and check all needed information for the processing of ID	155.00	TSU Official Receipt	1 minute 5 minutes	In Charge of Processing of ID - CLERK
3.	Receives the ID(while verifying from scanner)			1 minute	

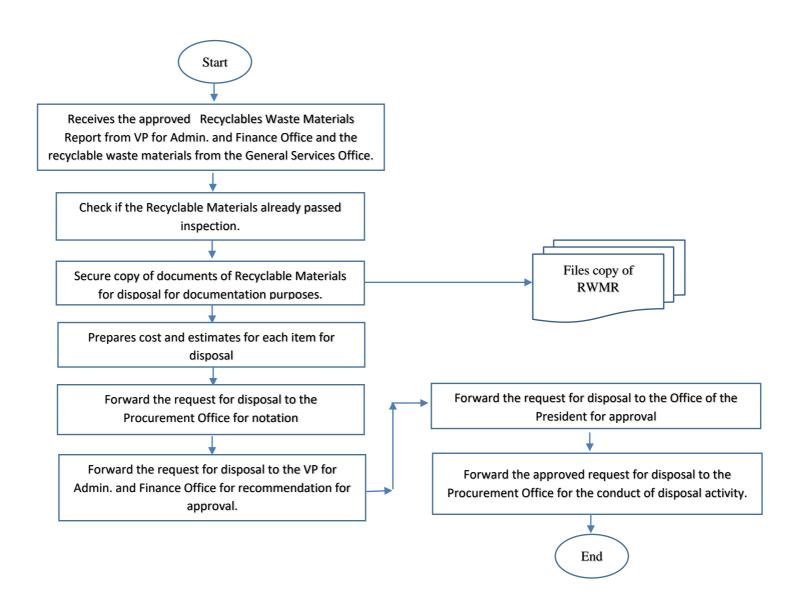
FLOWCHART FOR THE DISPOSAL OF RECYCLABLE WASTE MATERIALS

GENERAL SERVICES OFFICE



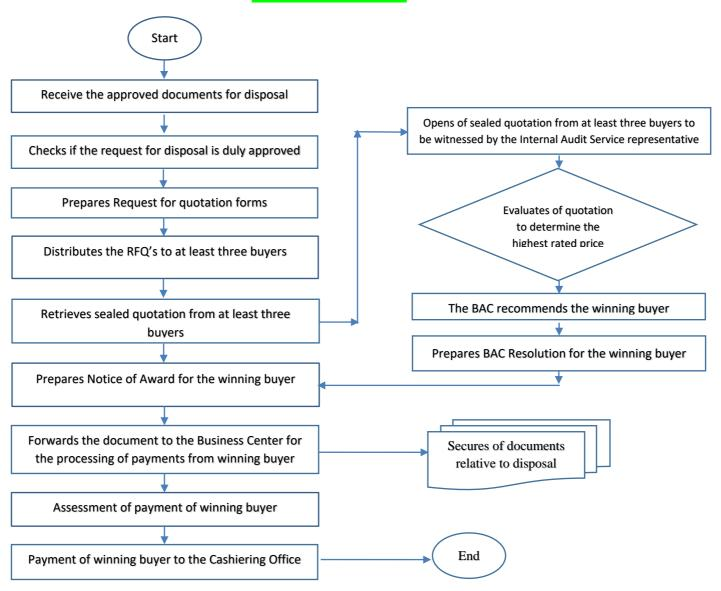
FLOWCHART FOR THE DISPOSAL OF RECYCLABLE WASTE MATERIALS

BUSINESS CENTER OFFICE



FLOWCHART FOR THE DISPOSAL OF RECYCLABLE WASTE MATERIALS

PROCUREMENT OFFICE



CASHIERING OFFICE

Type of Frontline Service	Processing Time (Under normal circumstances per transaction)	Person In charge	Customers/Clients
Issuing of official receipts to clients	3 minutes	Personnel In Charge	Students/Faculty/Supplier/ Personnel/Walk-In
Issuing certificate of payments	3 minutes	Personnel aside from Collector	Students/Suppliers
Receiving & verifying correctness & completeness of approved and received vouchers/payroll	5 minutes	Personnel In Charge	Personnel
Issuing of checks to clients/claimants	5 minutes	Personnel In Charge	Students/Faculty/Suppliers/ Personnel
Signing of Clearance of Students	2 minutes	Personnel In charge	Students
Disbursing of various payrolls and other claims	5 minutes	Personnel In Charge	Students/Faculty/Personnel
Disbursing of petty cash fund	5 minutes	Personnel In Charge	Personnel
Issuance of examination permit	3 minutes	Personnel In Charge	Students

ISSUANCE OF OFFICIAL RECEIPTS TO CLIENTS

Schedule of Availability of Service:

Tuesday-Friday 7:30 AM to 5:00PM

Who May Avail of the Service:

Student

Faculty

Supplier

Personnel

Walk-In (Graduated Students)

What are the Requirements:

Assessment/Billing from concern offices/colleges

Duration: 3 minutes under normal circumstances

How to Avail of the Service:

Step	Applicant/Client	Service Provider	Duration of Activity (Under Normal Circumstances	Person in Charge	Form
1	Proceed to respective window (cashiering office) and present Assessment/Billing from concern offices/colleges	Process payment and issue O.R.	3 minutes	Cashier	Accountable form No. 51

ISSUANCE OF CERTIFICATE OF PAYMENTS TO CLIENTS

Schedule of Availability of Service:

Tuesday-Friday 7:30 AM to 5:00PM

Who May Avail of the Service:

Student

Faculty

Personnel

Supplier

Walk-In (Graduated Students)

What are the Requirements:

Pay certificate, provide necessary information needed for the Certification being requested re: nature & date of payment

Duration: 3 minutes

How to Avail of the Service:

Step	Applicant/Client	Service Provider	Duration of Activity (Under Normal Circumstances	Person in Charge	Form
1	Proceed to the respective	Process and issue	3 minutes	Collector/Disbursing	
	window and present official	Certificate of Payments		_	
	receipts/payment certificate	-			

RECEIVING, VERIFYING CORRECTNESS AND COMPLETENESS OF APPROVED VOUCHERS/PAYROLLS:

Schedule of Transaction:

Tuesday-Friday 7:00 AM to 6:00PM

Clientele:

Personnel

Duration:

5 minutes

Process of Transaction:

Step	Applicant/Client	Service Provider	Duration of Activity (Under Normal Circumstances	Person in Charge	Form
1	Proceed to the respective window and submit approved vouchers/payroll	Received all approved vouchers/payrolls and return the log book to the personnel	5 minutes	Personnel In charge	Disbursement Voucher/Payrolls

ISSUING OF CHECKS TO CLIENTS:

Schedule of Transaction:

Tuesday-Friday 7:00 AM to 6:00PM

Clientele:

Faculty/Personnel/Supplier/Students

Duration:

5 minutes

Process of Transaction:

Step	Applicant/Client	Service Provider	Duration of Activity	Person in Charge	Form
			(Under Normal		
			Circumstances		
1	Present ID's, authority to	Check the necessary	5 minutes	Disbursing	
	collect, issue Official	requirements in releasing			
	Receipt, acknowledgement	or issuing checks			
	receipt in the absence of				
	OR; sign the vouchers				

DISBURSING VARIOUS CASH ADVANCES:

Schedule of Transaction:

Tuesday-Friday 7:30 AM to 6:00PM

Clientele:

Personnel/Students

Duration:

5 minutes

Process of Transaction:

Step	Applicant/Client	Service Provider	Duration of Activity	Person in Charge	Form
			(Under Normal		
			Circumstances		
1	If students present valid ID and sign opposite to their names and indicate the student number; if personnel/faculty, just sign to the opposite of their	Verify the signature and student numbers against the ID presented; check the signature; pay the corresponding amount.	5 minutes	Special disbursing officer	
	names				

DISBURSING OF PETTY CASH FUND:

Schedule of Transaction:

Tuesday-Friday 7:30 AM to 5:00PM

Clientele:

Personnel/Students

Duration:

5 minutes

Process of Transaction:

Step	Applicant/Client	Service Provider	Duration of Activity	Person in Charge	Form
			(Under Normal		
			Circumstances		
1	Present approved petty cash voucher and required attachments; sign/receive the petty cash vouchers	Check the request for petty cash fund if approved and its required attachments; issue the corresponding amounts indicated at the petty cash voucher	5 minutes	PCF Custodian	Petty Cash Voucher

ADMINISTRATIVE SERVICES OFFICE

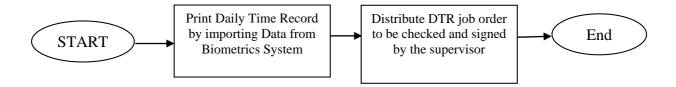
Frontline Service B1: Payroll Preparation for Job Orders Frontline Service B2: Payroll Preparation of Lecturers & Honorarium of Regular Faculty

STEP	APPLICANT/CLIENT	ACTIVITY	DURATION OF ACTIVITY (Under normal circumstances)	PERSON IN CHARGE	FEE	FORM
1.	Job Orders	Distribution of DTRs of job orders to be checked and signed by the supervisor	½ day	Cierina Carlos	None	Daily Time Record
2.	Job Orders	Encoding of deductions and checking of Contract of Service	1 day	Cierina Carlos	None	None
3.	Job Orders	Receives DTRs and computation of actual services rendered	1 day	Cierina Carlos	None	None
4.	Job Orders	Preparation of Payroll and double checks the figures in the payroll before printing	1 day	Cierina Carlos	None	Payroll Form
5.	Job Orders	Preparation of Obligation or Cash Request to be signed by the Admin. Office Director together with the payroll	5 mins.	Cierina Carlos/ Rosalinda Canlas	None	Obligation or Cash & Payroll Form
6.	Job Orders	Register the Payroll in the logbook and forward the same in the Budget Office	2 mins.	Estelita Tuazon	None	None

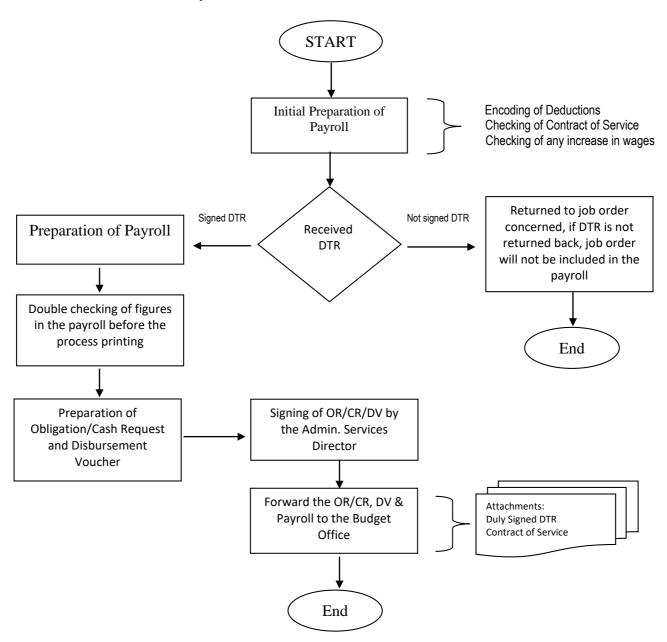
STEP	APPLICANT/CLIENT	ACTIVITY	DURATION OF ACTIVITY (Under normal circumstances)	PERSON IN CHARGE	FEE	FORM
1.	Lecturers	Receives duly signed DTRs with approved Special Order and computes the number of hours rendered per subject	10 mins.	Lea Amor Zamora Ana Luisa Layug/ Jessica Domingo/ Julie Ann Borja	None	Daily Time Record
2.	Lecturers	Preparation of payroll/disbursement voucher and double checks the amounts before printing	10 mins.	Lea Amor Zamora Ana Luisa Layug/ Jessica Domingo/ Julie Ann Borja	None	Payroll or Disb. Voucher Form
3.	Lecturers	Preparation of Obligation or Cash Request to be signed by the respective Dean and Vice President for Academic Affairs	5 mins.	Lea Amor Zamora Ana Luisa Layug/ Jessica Domingo/ Julie Ann Borja	None	Obligation or Cash Request Form
4	Lecturers	Signing of payroll/disbursement voucher by the Administrative Office Director	2 mins.	Rosalinda Canlas	None	Payroll or Disb. Voucher Form
5.	Lecturers	Register the payroll/disbursement voucher in the logbook and forward the same to the Budget Office	2 mins.	Estelita Tuazon	None	None
End of transaction						

FLOWCHART OF PAYROLL PREPARATION FOR JOB ORDERS

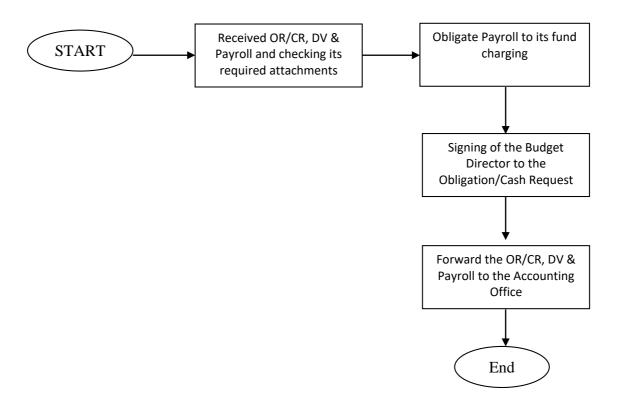
Step 1. MISO OFFICE



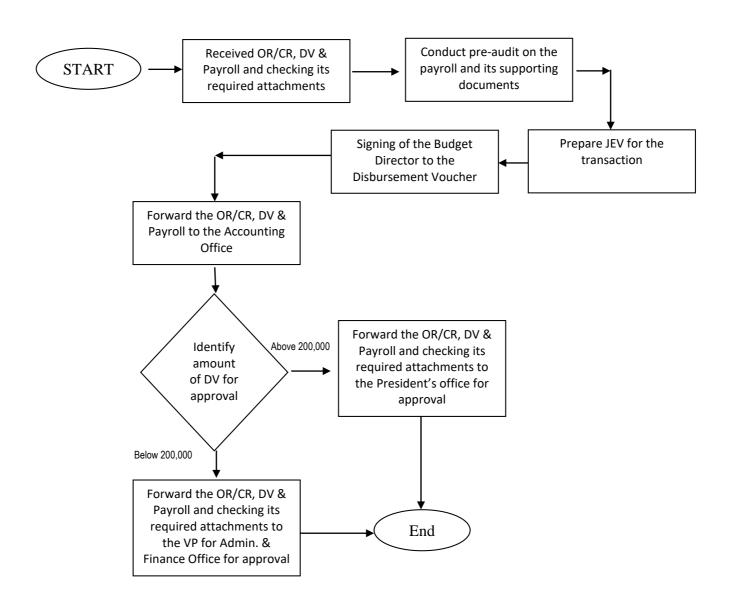
Step 2. ADMINISTRATIVE SERVICES OFFICE



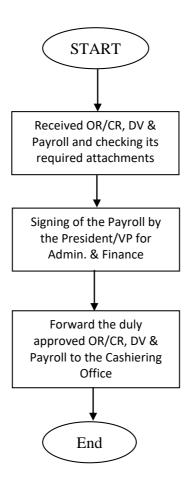
Step 3. BUDGET OFFICE



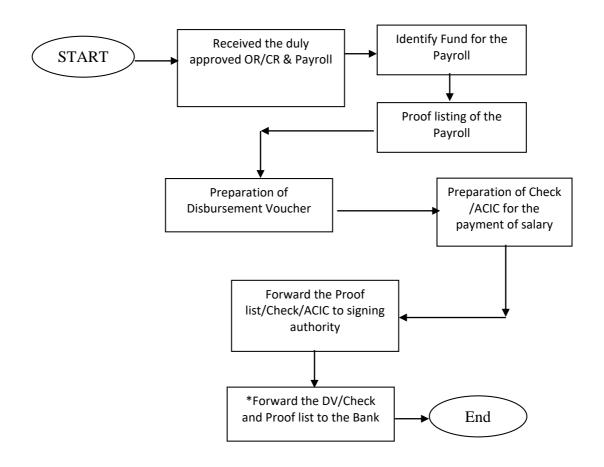
Step 4. ACCOUNTING OFFICE



Step 5. PRESIDENT'S OFFICE/VP FOR ADMIN. & FINANCE OFFICE



Step 6. CASHIERING OFFICE



^{*} If MDS – 24 hours clearing If non MDS – same day

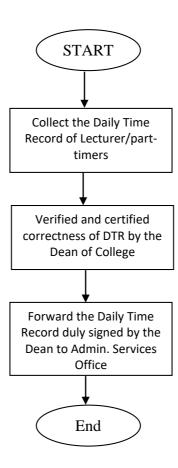
FLOWCHART OF PREPARATION OF SPECIAL ORDER FOR HONORARIUM CLASSES (Respective Colleges)

Step 1. COLLEGES START Get the Final Print-out of Prepare the Faculty total number of enrolled loading students from MISO Prepare the Special Order Forward the Special Signing of Special Order Forward the Special Order to the MISO from the College Dean Order to the MISO and Accounting Office for Admin. Services Office for checking and certification confirmation of the availability funds Forward the Special Forward the Special Order to the VP's (Admin Order to the President's & Finance and Academic End Office for approval Affairs) for recommendation

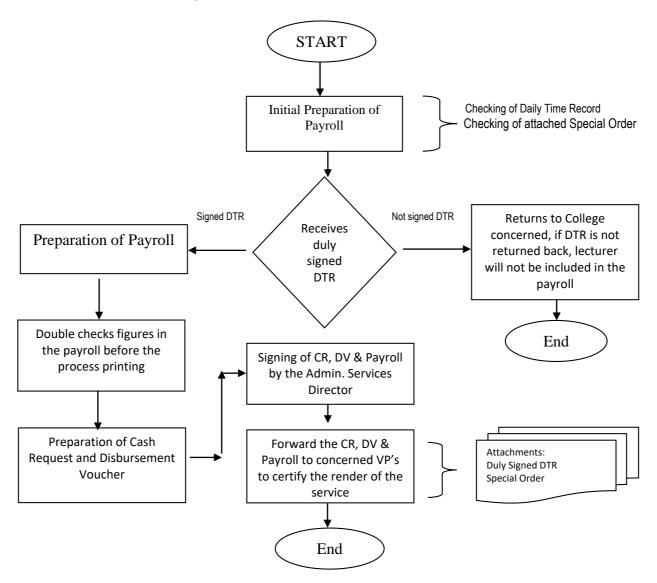
132

FLOWCHART OF PAYROLL PREPARATION FOR LECTURERS

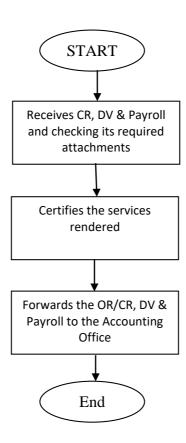
Step 1. COLLEGES



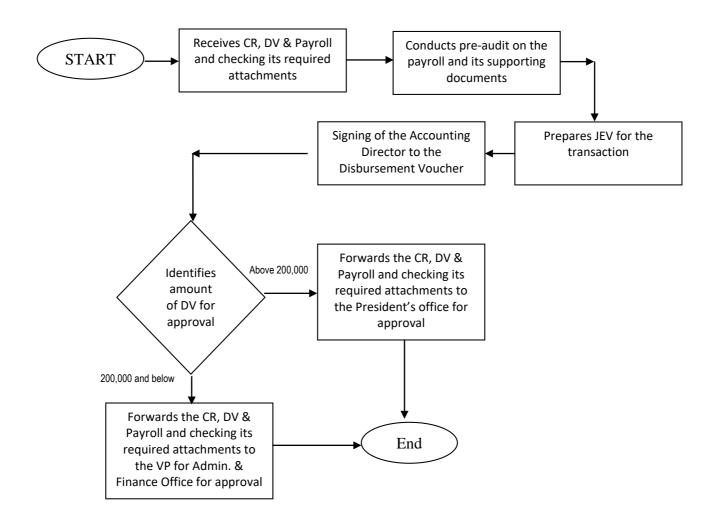
Step 2. ADMINISTRATIVE SERVICES OFFICE



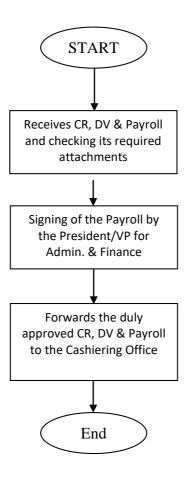
Step 3. OFFICE OF VICE PRESIDENT FOR ACADEMIC AFFAIRS



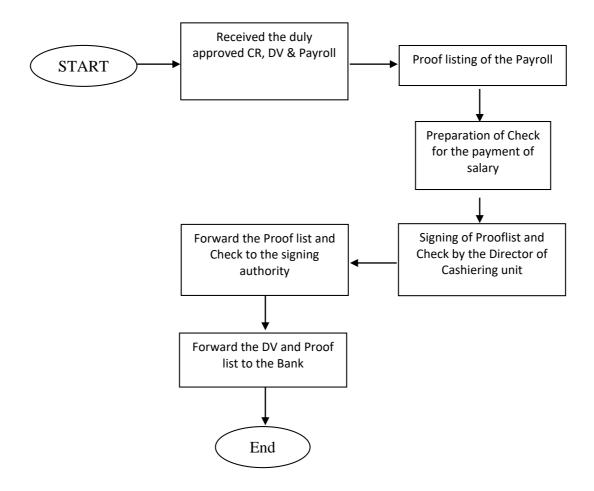
Step 4. ACCOUNTING OFFICE



Step 5. PRESIDENT'S OFFICE / VP FOR ADMIN. & FINANCE OFFICE



Step 6. CASHIERING OFFICE



HUMAN RESOURCE MANAGEMENT AND DEVELOPMENT OFFICE

FILING OF CASES AND COMPLAINTS AT THE HRMD OFFICE

• Schedule of Availability of HR Services

Tuesday – Friday 7:00 -6:00 pm no noon break

• Who may avail of the Services

Any TSU employee both Non-Teaching and Faculty with permanent, temporary, lecturer items and job order contract may go to the HRMD Office to file complaint against co-employee/s in the university.

• Requisite of a Valid Complaint

No complaint against an employee both teaching and non-teaching shall be given due consideration by the HRMDO unless it is in writing, subscribed, and sworn to by the complainant.

• Requirements in Filing Cases at the HRMDO

- 1. Full name and address of the complainant
- 2. Full name and address of the person complained of as well as his or her position and designation at the university
- 3. A narrative of the relevant and material facts which show the acts of omissions allegedly committed by the employee
- 4. Certified True Copies of documentary evidence and affidavits of his witness (if any)
- 5. The complaint must be in writing and under oath

How to Avail of the Service : Filing of Cases

Step	Applicant/Client	Service Provided	Duration of Activity	Person in Charge	Fees	Form
			(under normal Circumstances)			
1	Proceed to the HRMD Office to file complaint against an employee	Receive the written complaint and pertinent documents if there is any	3 minutes	HRMD Mediation Officer and/or HRMD Director	None	
2	Make an initial assessment of the matter	Assessment and evaluation of the case	30 minutes – 60 minutes	HRMD Mediation Officer and/or HRMD Director	None	
3	Interview the party involved	Consultation with the persons involved	1 hour – depending on the case	HRMD Mediation Officer and/or HRMD Director	None	
4	Mediation Process	Reconciling the two parties	1 hour — depending on the gravity of the case and acceptance of the involved parties	HRMD Mediation Officer and/or HRMD Director	None	
5	If not resolved, elevate to the office of the President		1 hour — depending on the gravity of the case	President	None	

FEEDBACK FORM

(Pananaw o Puna)

Please let us know how we have served you. You may use this form for compliments, complaints, or suggestions. Simply check the corresponding box. (Ipaalam po ninyo sa amin kung paano naming kayo napaglingkuran. Maaaring gamitin ito para sa papuri, reklamo, o mungkahi. Mangyaring i-tsek lamang ang kahong naaayon.)

	Compliment (Papuri)	Complaint (Reklamo)	Suggestion (Mungkahi)
		red laman sa papuri, reklamo, o mungkal	hi)
Facts or det	ails Surrounding the incident (Kaganapan o detalyeng bumabalot sa	a pangyayari):
Please use a	dditional sheets/ if necessary) (Mangyaring gumamit ng karagdagar	ng papel kung kinakailangan)
	lation(s)/Suggestion(s)/Desired asyon/Mungkahi/Nais na aksiy		
(Please use a	additional sheet/s if necessary)	(Mangyaring gumamit ng karagdaga	ang papel kung kinakailangan
	onal) (Pangalan): rahan)	Office/Agenc	eyTanggapan/Ahensiya)
	mber(s) (Telepono) (if any):		ress (if any)
Signature (l	agda)	Date (Petsa):	:

NOTE: 1. A drop box for feedback is located at the guard house of the main campus.

2. You can also send your feedback through the Records Office of the University.